

## **Community Corrections in California:**

A Report on the 2014-2016 Inspection Cycle

Fiscal Years 2014-2015 and 2015-2016 Legislative Report Pursuant to Penal Code 6031.2



# COMMUNITY CORRECTIONS IN CALIFORNIA

A REPORT ON THE 2014-2016 INSPECTION CYCLE

Report to the Legislature

April 2017

Board of State and Community Corrections 2590 Venture Oaks Way, Suite 200 Sacramento, CA 95833 http://www.bscc.ca.gov

## **BOARD OF STATE AND COMMUNITY CORRECTIONS**

ECUTIVE DIRECTOR	Kathleen Howard
Board	
Chair, Board of State and Community Corrections	Linda M. Penner
Secretary, Department of Corrections and Rehabilitation	onScott Kernan
Director (A), Division of Adult Parole Operations  Department of Corrections and Rehabilitation	Jeffrey Green
County Sheriff	Dean Growdon
Local Detention Facility: Jail rated capacity of 200 or le	
County Sheriff	Geoff Dean
Local Detention Facility: Jail rated capacity of over 200	inmates Ventura County
County Supervisor or County Administrative Officer	Leticia Perez
	Kern County
Chief Probation Officer	Michelle Brown
County population over 200,000	San Bernardino County
Chief Probation Officer	Michael Ertola
County population under 200,000	Nevada County
Judge (retired)	Ramona Garrett
	Solano County
Chief of Police (retired)	David Bejarano
	Chula Vista
Community Provider	Scott Budnick
Rehabilitative treatment/services for adult offenders	Anti-Recidivism Coalition
Community Provider/Advocate	David Steinhart
Expertise in effective programs, policies, and	Commonweal - Juvenile Justice Program
treatment of at-risk youth and juvenile offenders	
Public Member	Examento Office of Public Safety Accountability

#### **COMMUNITY CORRECTIONS IN CALIFORNIA**

#### A REPORT ON THE 2014-2016 BIENNIAL INSPECTION CYCLE

#### TABLE OF CONTENTS

INTRODUCTION	3
SECTION I	4
Adult Community Corrections Facilities Biennial Inspections	4
SECTION II	5
Standards and Training for Corrections: Procedures and Monitoring	5
SECTION III	13
The Jail Profile Survey	13
SECTION IV	13
Detention System Capital and Operating Expenses	13
Appendices	15

#### INTRODUCTION

Penal Code 6031.2 requires The Board of State and Community Corrections to submit, by the end of even-numbered years, reports to the Legislature showing results of its biennial community corrections facility inspections.

Penal Code 6031.2 states:

The Board of Corrections (now the BSCC) shall file with the Legislature on December 30, in each even-numbered year, reports to the Legislature which shall include information on all of the following:

- (a) Inspection of those local detention facilities that have not complied with the minimum standards established pursuant to Section 6030. The reports shall specify those areas in which the facility has failed to comply and the estimated cost to the facility necessary to accomplish compliance with the minimum standards.
- (b) Information regarding the progress and effectiveness of the standards and training program contained in Sections 6035 to 6037, inclusive.
- (c) Status of funds expended, interest earned, actions implementing the prerequisites for funding, any reallocations of funds pursuant to Sections 4497.04 to 4497.16, inclusive, and a complete listing of funds allocated to each county.
- (d) Inmate accounting system data to be maintained on an annual basis by the sheriff, chief of police, or other official in charge of operating the adult detention system in a county or city, including all of the following:
- (1) Average daily population of sentenced and un-sentenced prisoners classified according to gender and juvenile status.
- (2) Jail admissions of sentenced and un-sentenced prisoners, booking charge, date and time of booking, date and time of release, and operating expenses.
- (3) Detention system capital and operating expenses.

(Amended by Stats. 1996, Ch. 805, Sec. 5. Effective January 1, 1997.)

This report, covering Fiscal Years 2014-2016, is an overview of the 459 county jails that make up California's adult community corrections system, including:

- Compliance status of each facility with Title 15 and Title 24 Regulations;
- Effectiveness of corrections officer training through the BSCC Standards and Training for Corrections (STC) Division.

Demographics of the populations that have been locally incarcerated.

Penal Code section 6031.2 (a) requires that this report include the estimated cost to bring non-compliant facilities up to the state's minimum standards. This information is not collected and would be speculative, so it is not included in this report. In addition, 6031.2 (c) is a reference to a construction bond program that expired in 1988 so it therefore will not be included in this report.

#### **SECTION I**

#### **Adult Community Corrections Facilities Biennial Inspections**

The BSCC is responsible for the inspection of 459 adult local corrections facilities and inspects each within a two-year cycle. The facilities are inspected for compliance with Title 15 and Title 24 regulations. Title 15 regulations outline minimum standards for administration and operation of the facilities, medical and mental health care, nutritional quality of food, and environmental standards (cleanliness). Title 24 regulations set minimum standards for design and construction.

BSCC Field Representatives visit each facility to conduct a pre-inspection briefing that outlines for administrators the expectations for the inspection, including a reminder of previous deficiencies, any changes in regulations, and requirements for review of documentation of applicable jail operations. The pre-inspection briefing is designed to facilitate the process and ensure compliance with standards. The on-site inspection occurs later and includes: interviews with facility staff and inmates; review of applicable policies and documentation of facility procedures such as grievances and safety checks; and a walk-through of the physical plant. Following the inspection, BSCC staff informs officials of any compliance issues and works with facility staff to develop a corrective action plan, if necessary. This final phase of the inspection includes a detailed report, follow-up visits and technical assistance to ensure continued compliance.

The most frequently noted deficiencies during the FY 2014-FY2016 Biennial Inspection Cycle occurred in the following areas:

- Physical plant issues generally associated with crowded conditions or outmoded facilities.
- Inadequate staffing levels that result in late mandated safety checks on offenders.
- Lack of fire-suppression planning.
- Sobering cells: generally for use as general housing cells.

#### Figure 1

Article	Number of Instances of Non-Compliance
Physical Plant	126
Training, Personnel & Management	84
Medical and Mental Health Services	24
Classification & Segregation	24
Food	33
Inmate Programs & Services	3
Inmate Clothing and Personal Hygiene	3
Facility Sanitation & Safety	5
Discipline	2

Appendix A provides a county-by-county summary of compliance issues.

It's important to note that a facility might be out of compliance with only one element of a regulation and not each aspect of a regulation. While all inspections were completed by the end of the last fiscal year, which is within the biennial timeframe, as of December 30, 2016 some facilities are still within the window to complete corrective actions so those compliance statuses are not included in this report.

#### **SECTION II**

#### **Standards and Training for Corrections**

Penal Code Sections 6030, 6035, 6036 and 6040 require the BSCC to establish selection and training standards for local corrections personnel and to assist in offsetting the costs to local agencies by providing statewide subvention from the Corrections Training Fund (CTF). The BSCC carries out these responsibilities through the Standards and Training for Corrections (STC) Program. This section summarizes program participation, activities and compliance with STC standards.

#### **Program Participation**

Participation in the STC Program is voluntary and is open to any local corrections agency that employs adult corrections officers (ACOs), juvenile corrections officers (JCOs), and/or probation officers (POs). This includes sheriff's departments, probation departments, police departments that operate a jail, or county correctional agencies.

Local agencies that choose to participate in the STC Program receive a wide variety of benefits. These include:

- **Funding** Participating agencies receive funding administered by STC to apply toward their selection and training costs.
- Selection and Training Standards Participating agencies receive access to validated selection and training tools designed specifically for the community corrections job and made available at little or no cost. These standards also provide legal defensibility in the event of litigation.
- Course Certification System Participating agencies have access to a catalog
  of corrections training courses that have been certified to a professional standard
  of quality.
- **STC-Delivered Training** Participating agencies have access to training designed and delivered free of charge to support their training programs.
- **Technical Assistance and Support** Participating agencies are assigned an STC Field Representative to provide on-going program review and support.

During FY 2014/2015 156 local agencies participated in the STC Program, including all county probation departments and sheriff's departments/departments of corrections that operate a jail. In FY 2015/2016 the number of participating agencies was 161.

Figure 2 shows a breakdown of agencies that participate in the program.

Figure 2

Participating Agencies	Fiscal Year 2014/15	Fiscal Year 2015/16
Probation Departments	59*	59*
Sheriff's Departments	55**	54**
Police Departments	40	39
Juvenile Facilities (other than probation departments)	0	0
Departments of Corrections	3	3

<sup>\*</sup>San Francisco has an adult and a juvenile probation department

<sup>\*\*</sup>Alpine County does not operate a jail and Sierra County's jail closed in 15/16

Figure 3 shows the number of local corrections staff trained through the STC Program during FY 2014/2015 and 2015/2016.

Number of Budgeted and STC-Eligible Positions

Positions	Fiscal Year2014/15	Fiscal Year2015/16
Adult Corrections Officers (ACO)	15,642	12,540
Juvenile Corrections Officers (JCO)	6,948	9,627
Probation Officers (PO)	6,895	7,075
Supervisors	3,317	3,408
Managers	976	993
Administrators	256	252
Total	34,034	33,895

#### **Selection and Training Standards**

The STC program standardizes the selection and training of local corrections staff across the state. This standardization results in a skilled and flexible statewide corrections workforce and significant cost savings. The BSCC sets standards in accordance with Federal Uniform Guidelines on Employee Selection Procedures, which is the professional and legal standard for selection practices. By following these procedures, the BSCC ensures the job relevance of each standard. Establishing job relevance ensures that the community corrections workforce is selected and trained appropriately, and provides legal protection for local agencies in the event of a legal challenge to the standard. The statewide standards also achieve cost savings by eliminating the need for each county to develop its own selection and training standards. It also facilitates the movement of corrections professionals between counties by establishing a community standard and eliminating the need to conduct duplicative selection assessments and training.

#### The BSCC's selection standards include:

- 1. a minimum of 18 years of age prior to appointment;
- competence in oral communication as demonstrated by an interview;
- passing a background investigation conducted by the agency;
- 4. ability to perform essential job functions as demonstrated by meeting guidelines for vision, hearing, and medical screening;
- 5. achieving a passing score on a written selection examination;
- 6. successful completion of entry-level core training; and,
- 7. successful completion of an on-the-job probationary period.

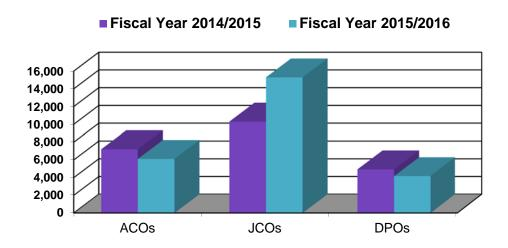
#### **Written Selection Examination**

As part of the BSCC's role in setting selection standards for local corrections personnel, the STC Program provides validated written selection examinations for the ACO, JCO, and PO classifications. The written selection examination measures basic abilities and characteristics for successful job performance. Providing the selection examinations offers a significant benefit to counties and cities in that test development is expensive, time consuming, and requires a large sample size and highly technical staff to complete such an endeavor.

While the regulations allow participating agencies to utilize an alternative selection examination, 138 agencies used the BSCC selection examination in FY 2014/2015 and 139 used it in FY 2015/2016. The alternative examination most frequently used is the Peace Officer Standards and Training (POST) examination because correctional staff can be hired as sheriff's deputies or police officers.

During FY 2014/2015 and 2015/2016, STC provided administrative oversight of 48,032 written selection examinations to local job candidates. Figure 3 shows statewide use of the BSCC's selection examinations in those years.

#### **Selection Examination Usage**



#### **Training Standards**

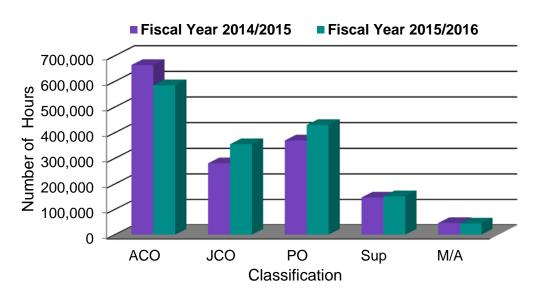
Pursuant to the selection standards, each newly hired or promoted local corrections professional must successfully complete a core training course within the first year of job assignment. Although the specific duties and responsibilities of these personnel may differ from one agency to another and from one assignment to another in the same jurisdiction, the core training course addresses the activities or tasks performed by the majority of local corrections workers throughout the state, regardless of the location, size, or budget of the employing agency. The core training requirements include prescribed learning objectives, instructional hours, and testing methods.

Once entry-level skills are mastered through the core-training curriculum, local corrections employees move on to develop journey-level skills through annual training. These courses provide in-depth coverage of topics that enhance skills and update employees on changes in their specific job assignments. The BSCC's standard requires that all corrections personnel (line staff through top management) complete a prescribed number of training hours each year, from 24 to 40 hours (depending on job classification).

Figure 5 shows the minimum number of training hours that correctional staff received training FY 2014/2015 and 2015/2016. This is the minimum number of hours required by the STC program. Oftentimes, participating agencies exceed these minimum training hours. The graph is sorted by classification: ACO, JCO, PO, supervisor (Sup), and manager/administrator (M/A).

Figure 5

#### **Number of Core Training Hours for Staff by Classification**



#### **Course Certification and Monitoring System**

To support its training standards and the delivery of quality training, STC administers an electronic training certification system that provides local agencies with a large library of job-relevant courses offered by private training providers, colleges, and other local corrections agencies. Local corrections agencies can search STC's course catalog and calendar to identify courses of interest as well as scheduled presentation dates and locations.

The quality of training is assessed through evaluations and course monitoring. Each course is also subject to on-site monitoring by STC as a tool to ensure training quality and to provide technical assistance when needed. Only courses that are STC certified can be used to meet the BSCC's core and annual training standards. Approximately 5,000 training courses are certified by STC each year.

#### **Program Review**

Corrections agencies that choose to participate in the STC Program agree to meet the program standards. STC monitors agency compliance with those standards annually, and provides on-going program support and technical assistance in support of local training efforts. An STC Field Representative is assigned to each participating agency to work with them throughout the year to meet their training goals. At the conclusion of each year, participating agencies and STC staff conduct a comprehensive review of the plan to determine the agency's progress with meeting the selection and training standards.

During the year-end comprehensive review of the training progress, agencies are found to be in full compliance or out of compliance. When the regulations have not been met, it is often due to circumstances beyond the control of the individual agency, such as medical leave. In these cases, STC staff makes a recommendation to the BSCC for a finding of full compliance in recognition of the mitigating and approved circumstances. Figure 6 shows the compliance status of agencies for FY 2014/2015 and 2015/2016.

#### Figure 6

#### **Compliance Status**

	In Compliance	Out of Compliance	Total Participating Agencies
Fiscal Year 2014/15	149 Agencies	7 Agencies	156 Agencies
Fiscal Year 2015/16	155 Agencies	6 Agencies	161 Agencies

#### **Technical Assistance and Training**

STC Field Representatives work with participating agencies throughout the year to provide technical assistance in support of local training programs and to help them meet training standards. Technical assistance can range from assessing the appropriateness of a particular training intervention to helping craft action plans intended to improve standards compliance. It also includes providing training to support quality training programs delivered at the local level.

In recent years, there has been an increase in the development and delivery of in-house training within agencies. In response, STC increased the number of courses that it offers and expanded its course catalog to meet the emerging needs of agency training programs. STC presented a 20-hour Instructor Development Course (IDC) on twelve occasions during FY 2014/2015 and on eleven occasions during FY 2015/2016.

STC also continues to present IDCs specifically designed for core course instructors. Additional training that STC provides to local agencies includes:

- new training managers course;
- lesson plan development; and
- test administration;

The purpose of these courses is to provide training professionals with foundational skills required to design and deliver quality training.

#### **Special Projects**

#### STC Program Improvement Project Overview

In Fiscal Year 2012/2013, the STC Division completed a comprehensive assessment of its regulations, policies and procedures to determine how the program could best meet the training needs of local corrections agencies. Under the direction of an Executive Steering Committee (ESC), informed by a stakeholder survey, and approved by the Board, numerous policy changes, regulation revisions, and short term program improvement strategies were adopted. In addition, the ESC made several recommendations for longer term program improvements including reviewing and revising the program standards, streamlining records and processes through a Learning Management System (LMS), and expanding the technical assistance, training and consulting services offered to local agencies.

In FY 2012/13, the STC Division began the Local Selection and Training Standards (LSATS) Project to conduct a comprehensive assessment and revision of its selection and training standards. The LSATS project is a multi-year endeavor which includes the following components:

- Job Analysis An analysis of the Adult Corrections Officer, Juvenile Corrections
   Officer and Probation Officer jobs to determine how they have changed over time
   and as a result of Realignment. The analysis was completed in 2015 and identified
   the tasks that are performed by these positions and the knowledge, skills and
   abilities that are necessary for successful job performance. The job analysis
   serves as the foundation for subsequent changes to selection and training
   standards.
- How the Jobs Have Changed This study was completed in 2015 and focused on how the ACO, JCO and PO jobs as well as the supervisory and managerial jobs for those positions have changed over time and since Realignment. This study provides the ability to identify new training needs.
- Agency Specific Job Analysis Results Each agency that participated in the
  job analysis questionnaire received a report that compared the agency's
  responses with the statewide findings as a tool for identifying their agency specific
  training needs.

- **Updated Core Training** The core training curriculum and requirements for the ACO, JCO, PO, Supervisory and Manager jobs is currently being updated to reflect the findings of the job analysis. The updated core training standards are expected to be completed in Fall 2017.
- **Updated Selection Examination** A single and updated entry-level written selection examination for the ACO, JCO and PO positions is currently being piloted and is expected to be completed in 2018.

#### **SECTION III**

#### The Jail Profile Survey

Since 1996 the BSCC has collected information on adults in the custody of community corrections facilities using the Jail Profile Survey (JPS). (Appendix B) The survey relies on jail administrators to input local data into BSCC's web-based portal. BSCC staff reviews the data for inconsistencies that could mean errors in reporting and follows up with the counties to correct data if necessary.

Only Type II and III facilities are surveyed through the JPS. Type II facilities house offenders that are pending arraignment, awaiting trial, in trial, or sentenced locally. Type III facilities hold inmates that are serving sentences locally.

The results of the Calendar Year 2015 Adult Jail Profile Survey Results required by Penal Code 6031.2 (d)(1) are as follows:

Average Daily Population: 73,678 (of those 46,344 – or 64 percent -- were non-sentenced)

- 88 percent of non-sentenced inmates are male
- 12 percent of non-sentenced inmates are female
- 85 percent of sentenced inmates are male
- 15 percent of sentenced inmates are female

The BSCC does not collect data on booking charges, date and time of booking, and date and time of release that is requested for inclusion under PC 6031.2 (d)(2), so it is not included in this report.

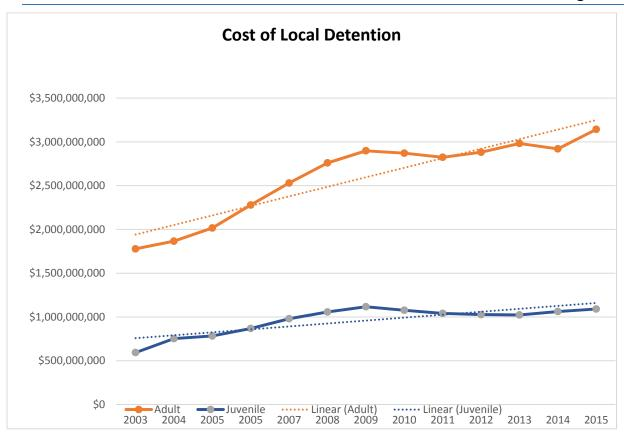
#### **SECTION IV**

#### **Detention System Capital and Operating Expenses**

The California State Controller's Office keeps records of community corrections facility capital and operational costs. The costs of safely operating and adequately staffing local detention facilities have increased in recent years. The most recent data is from FY 2015.

Figure 7 shows the cost of local adult detention from FY 2003 to FY 2015. The most recent cumulative local adult detention cost available, for FY 2015, is \$4.234 billion. This is up by \$1.151 billion from the previous year.

Figure 7



Source: All County Data, State Controller's Office Datasets of Counties Reported Annual Expenditures

https://bythenumbers.sco.ca.gov/browsel

#### **APPENDICES**

Appendix A: Adult Detention Facilities Noncompliance Report: 2014-2016 Inspection Cycle

Appendix B: Jail Profile - 2015 4th Quarter Survey Results

Appendix C: Full List of Title 15 and Title 24 Minimum Standards

County	Facility Name	Facility Type	Standard*	Article
Alameda	Glen Dyer Jail	II	1210	MMH Services
Alameda	Gleff Dyel Jali	II	1248	Food
		II	1248	Food
Alameda	Santa Rita Jail	II	2.8	Physical Plant 470A
		II	3.4	Physical Plant 470A
		II.	1056	Classification & Segregation
Amador	Amador County Jail	II	2.9	Physical Plant 470A
		II	3.4	Physical Plant 470A
Contra Costa	Martinez Detention Facility	II	1245	Food
Contra Costa	West County Detention Facility	II	1245	Food
		II	1027	Training, Personnel & Management
		II	1206	MMH Services
Del Norte	Del Norte County Jail	ll ll	1207.5	MMH Services
		ii	1210	MMH Services
		II	1245	Food
Del Norte	Del Norte County Courthouse	CH	1024	Training, Personnel & Management
Don Horto	•	II	1245	Food
El Dorado	South Lake Tahoe Jail		3.6	Physical Plant 470A
El Dorado	El Dorado Courthouse	CH	2.22	Physical Plant 470A
ELDOIAGO	El Bolado Coditilodse	II	8227	Physical Plant 470A
				Physical Plant 470A
		<u> </u>	2.8	
Fresno	Fresno South Annex Jail	II	2.9	Physical Plant 470A
		II	3.1	Physical Plant 470A
			3.2	Physical Plant 470A
		II	3.4	Physical Plant 470A
Fresno	Fresno County Main Jail	II	1027	Training, Personnel & Management
Fresno	B.F. Sisk Court Facility	CH	1032	Training, Personnel & Management
Fresno	Clovis Police Department	THJ	1046	Records & Public Information
		THJ	1024	Training, Personnel & Management
Fresno	Coalinga Police Dept	THJ	1027	Training, Personnel & Management
		THJ	1028	Training, Personnel & Management
		THJ	1024	Training, Personnel & Management
Fresno	Firebaugh Police Dept.	THJ	1027	Training, Personnel & Management
		THJ	1028	Training, Personnel & Management
	Human Dalian Halding Facility	THJ	1024	Training, Personnel & Management
Fresno	Huron Police Holding Facility	THJ	1028	Training, Personnel & Management
Fresno	Fresno Superior Court Holding	CH	1032	Training, Personnel & Management
Fresno	North Annex Court Holding	CH	1032	Training, Personnel & Management
		II	1206	MMH Services
Glenn	Glenn Co Adult Detention Fac	II	1245	Food
Glenn	Humboldt County Court Facility	CH	1024	Training, Personnel & Management
Cicini		II	1027	Training, Personnel & Management
Imperial	Imperial Adult Regional Fac.	"	1027	Training, Personnel & Management
mpenai	imperial Addit Neglotial 1 ac.	"	2.9	Physical Plant 470A
lman a rial	Horbort Hughes Corr. Contor			-
Imperial	Herbert Hughes Corr. Center	II CH	1027	Training, Personnel & Management
Imperial	El Centro Court Holding	CH	2.2	Physical Plant 470A
	_	CH	3.12	Physical Plant 470A
Imperial	Calexico City Jail	THJ	1032	Training, Personnel & Management
Kern	Lerdo Pre-Trial Facility	ll II	1027	Training, Personnel & Management
Kern	Lerdo Minimum Facility	II	2.8	Physical Plant 470A
	20.00 William Conty	II	2.9	Physical Plant 470A
		THJ	1020	Training, Personnel & Management
Kern	Arvin City Jail	THJ	1024	Training, Personnel & Management
		THJ	1027	Training, Personnel & Management

County	Facility Name	Facility Type	Standard*	Article
Kern	Taft Court Holding	CH	2.22	Physical Plant 470A
Kem	_	CH	3.12	Physical Plant 470A
Kern	Tehachapi PD	THJ	2.22	Physical Plant 470A
		II	1058	Classification & Segregation
		II	1063	Inmate Programs & Services
		II	1083	Discipline
Kings	Kings County Jail Facility	II	2.6	Physical Plant 470A
		II	2.7	Physical Plant 470A
		II	2.9	Physical Plant 470A
		II	3.1	Physical Plant 470A
		II	2.6	Physical Plant 470A
_ake	Lake County Jail- Hill Road Facility	II	2.8	Physical Plant 470A
_ake	Lake County Jan- Hill Road Facility	II	2.9	Physical Plant 470A
		II	3.1	Physical Plant 470A
		II	1027	Training, Personnel & Management
_assen	Lassen Adult Detention Facility	II	1055	Classification & Segregation
	,	II	2.5	Physical Plant 470A
_assen	Lassen Courthouse	CH	1027	Training, Personnel & Management
		II	1208	MMH Services
		II	1242	Food
		II	1245	Food
_os Angeles	LA Men's Central Jail	II	2.8	Physical Plant 470A
		II	3.4	Physical Plant 470A
		II	8227	Physical Plant 470A
		ii	1216	MMH Services
		ii	1242	Food
		ii	1245	Food
		ii	1267	Inmate Clothing and Personal Hygiene
Los Angeles	LA Twin Towers Corr. Facility	ii	2.5	Physical Plant 470A
			2.8	Physical Plant 470A
		II	2.9	Physical Plant 470A
			3.4	Physical Plant 470A
				Training, Personnel & Management
		11	1032	MMH Services
Los Angeles	L A Inmate Reception Center		1205	Food
			1243	
		<u> </u>	1280	Facility Sanitation & Safety
			1032	Training, Personnel & Management
		<u> </u>	1216	MMH Services
		<u> </u>	1243	Food
os Angeles	LA North County Corr. Facility	II	1245	Food
3	, , , , , , , , , , , , , , , , , , , ,	II	1280	Facility Sanitation & Safety
		<u> </u>	2.8	Physical Plant 470A
		II	2.9	Physical Plant 470A
		II	3.4	Physical Plant 470A
_		II	1242	Food
Los Angeles	LA Pitchess East Facility	II	2.8	Physical Plant 470A
		II	3.4	Physical Plant 470A
		Ш	1242	Food
_os Angeles	LA Pitchess South (No. Annex)	II	1245	Food
LUS Aligeles	LATE ROLLESS COURT (140. ATTIEA)	II	2.8	Physical Plant 470A
		II	2.9	Physical Plant 470A
00 A	I A Ditabasa Nerth Certify	П	3.4	Physical Plant 470A
_os Angeles	LA Pitchess North Facility	II	8229	Physical Plant 470A

Los Angeles LASD Avalon S  Los Angeles LASD Carson S  Los Angeles LASD Industry S  Los Angeles LASD Crescent  Los Angeles LASD East LAS  Los Angeles LASD Lakewoo  Los Angeles LASD Lost Hills  Los Angeles LASD Norwalk  Los Angeles LASD Palmdale  Los Angeles LASD Pico Rive	acility Name	Facility Type	Standard*	Article
Los Angeles		II	1216	MMH Services
Los Angeles	g Det Facility	II	2.8	Physical Plant 470A
Los Angeles LASD Avalon S  Los Angeles LASD Carson S  Los Angeles LASD Industry S  Los Angeles LASD Crescent  Los Angeles LASD East LASS  Los Angeles LASD Lakewood  Los Angeles LASD Lost Hills  Los Angeles LASD Norwalk  Los Angeles LASD Palmdale  Los Angeles LASD San Dimit  Los Angeles LASD San Dimit  Los Angeles LASD Santa Cli  Los Angeles LASD Temple Cl  Los Angeles LASD Walnut S  Los Angeles LASD West Ho  Los Angeles LASD Edelman  Los Angeles LASD Edelman  Los Angeles LASD Lancaste  Los Angeles Bell City Jail  Los Angeles Bell Gardens Pel  Los Angeles Burbank Police	g. Dot. I domity	II	2.9	Physical Plant 470A
Los Angeles LASD Avalon S  Los Angeles LASD Carson S  Los Angeles LASD Industry S  Los Angeles LASD Crescent  Los Angeles LASD East LASS  Los Angeles LASD Lakewood  Los Angeles LASD Lost Hills  Los Angeles LASD Norwalk  Los Angeles LASD Palmdale  Los Angeles LASD San Dimit  Los Angeles LASD San Dimit  Los Angeles LASD Santa Cli  Los Angeles LASD Temple Cl  Los Angeles LASD Walnut S  Los Angeles LASD West Ho  Los Angeles LASD Edelman  Los Angeles LASD Edelman  Los Angeles LASD Lancaste  Los Angeles Bell City Jail  Los Angeles Bell Gardens Pel  Los Angeles Burbank Police		II	3.4	Physical Plant 470A
Los Angeles LASD Avalon S Los Angeles LASD Carson S Los Angeles LASD Industry S Los Angeles LASD Crescent Los Angeles LASD East LAS Los Angeles LASD East LAS Los Angeles LASD Lost Hills Los Angeles LASD Norwalk Los Angeles LASD Pico Rive Los Angeles LASD San Dimit Los Angeles LASD Santa Cli Los Angeles LASD Walnut S Los Angeles LASD West Ho Los Angeles LASD Edelman Los Angeles Bell City Jail Los Angeles Bell Gardens Pel Los Angeles Bell Gardens Pel Los Angeles Bell Gardens Police	athens) Sheriff's Station	IJ	1027	Training, Personnel & Management
Los Angeles LASD Carson S Los Angeles LASD Industry S Los Angeles LASD Crescent Los Angeles LASD East LAS Los Angeles LASD Lakewoo Los Angeles LASD Lost Hills Los Angeles LASD Norwalk Los Angeles LASD Pico Rive Los Angeles LASD San Dimit Los Angeles LASD San Dimit Los Angeles LASD Temple C Los Angeles LASD Walnut S Los Angeles LASD West Ho Los Angeles LASD Edelman Los Angeles LASD Edelman Los Angeles LASD Lancaste Los Angeles Bell City Jail Los Angeles Bell Gardens Pe Los Angeles Bell Gardens Pe Los Angeles Bell Gardens Police		IJ	1027	Training, Personnel & Management
Los Angeles LASD Industry :  Los Angeles LASD Crescent  Los Angeles LASD East LA :  Los Angeles LASD Lakewoo  Los Angeles LASD Lost Hills  Los Angeles LASD Norwalk  Los Angeles LASD Palmdale  Los Angeles LASD Pico Rive  Los Angeles LASD San Dim:  Los Angeles LASD San Dim:  Los Angeles LASD Santa Cli  Los Angeles LASD Walnut S  Los Angeles LASD West Ho  Los Angeles LASD Edelman  Los Angeles LASD Lancaste  Los Angeles Bell City Jail  Los Angeles Bell Gardens Pel  Los Angeles Burbank Police		IJ	1027	Training, Personnel & Management
Los Angeles LASD Industry :  Los Angeles LASD Crescent  Los Angeles LASD East LA :  Los Angeles LASD Lakewoo  Los Angeles LASD Lost Hills  Los Angeles LASD Norwalk  Los Angeles LASD Palmdale  Los Angeles LASD Pico Rive  Los Angeles LASD San Dim:  Los Angeles LASD San Dim:  Los Angeles LASD Temple C  Los Angeles LASD Walnut S  Los Angeles LASD West Ho  Los Angeles LASD Edelman  Los Angeles LASD Lancaste  Los Angeles Bell City Jail  Los Angeles Bell Gardens Pel  Los Angeles Burbank Police	Station	IJ	1243	Food
Los Angeles LASD Crescent  Los Angeles LASD East LAS  Los Angeles LASD Lakewoo  Los Angeles LASD Lost Hills  Los Angeles LASD Norwalk  Los Angeles LASD Palmdale  Los Angeles LASD Pico Rive  Los Angeles LASD San Dimi  Los Angeles LASD San Dimi  Los Angeles LASD Temple (Company)  Los Angeles LASD Walnut Si  Los Angeles LASD West Hou  Los Angeles LASD Edelman  Los Angeles LASD Lancaste  Los Angeles Bell City Jail  Los Angeles Bell Gardens Pel  Los Angeles Burbank Police		IJ	1280	Facility Sanitation & Safety
Los Angeles LASD Crescent  Los Angeles LASD East LAS  Los Angeles LASD Lakewoo  Los Angeles LASD Lost Hills  Los Angeles LASD Norwalk  Los Angeles LASD Palmdale  Los Angeles LASD San Dimi  Los Angeles LASD San Dimi  Los Angeles LASD San Dimi  Los Angeles LASD Temple (  Los Angeles LASD Walnut S  Los Angeles LASD West Ho  Los Angeles LASD Edelman  Los Angeles LASD Lancaste  Los Angeles Bell City Jail  Los Angeles Bell Gardens Pel  Los Angeles Burbank Police	Station	IJ	1027	Training, Personnel & Management
Los Angeles LASD East LASD  Los Angeles LASD Lost Hills  Los Angeles LASD Norwalk  Los Angeles LASD Palmdale  Los Angeles LASD Pico Rive  Los Angeles LASD San Dimi  Los Angeles LASD Santa Cli  Los Angeles LASD Temple (  Los Angeles LASD Walnut S  Los Angeles LASD West Ho  Los Angeles LASD Edelman  Los Angeles LASD Lancaste  Los Angeles Bell City Jail  Los Angeles Bell Gardens Police  Los Angeles Burbank Police		IJ	1243	Food
Los Angeles LASD East LASD  Los Angeles LASD Lost Hills  Los Angeles LASD Norwalk  Los Angeles LASD Palmdale  Los Angeles LASD Pico Rive  Los Angeles LASD San Dimi  Los Angeles LASD Santa Cli  Los Angeles LASD Temple (  Los Angeles LASD Walnut S  Los Angeles LASD West Ho  Los Angeles LASD Edelman  Los Angeles LASD Lancaste  Los Angeles Bell City Jail  Los Angeles Bell Gardens Police  Los Angeles Burbank Police	ta Valley Station	IJ	1245	Food
Los Angeles LASD Lakewoo  Los Angeles LASD Lost Hills  Los Angeles LASD Norwalk  Los Angeles LASD Palmdale  Los Angeles LASD Pico Rive  Los Angeles LASD San Dimi  Los Angeles LASD Santa Cla  Los Angeles LASD Temple (  Los Angeles LASD Walnut S  Los Angeles LASD West Ho  Los Angeles LASD Edelman  Los Angeles LASD Lancaste  Los Angeles Bell City Jail  Los Angeles Bell Gardens Pel  Los Angeles Bell Gardens Pel  Los Angeles Burbank Police	·	IJ	1267	Inmate Clothing and Personal Hygiene
Los Angeles LASD Lakewoo  Los Angeles LASD Lost Hills  Los Angeles LASD Norwalk  Los Angeles LASD Palmdale  Los Angeles LASD Pico Rive  Los Angeles LASD San Dimi  Los Angeles LASD Santa Cla  Los Angeles LASD Temple (  Los Angeles LASD Walnut S  Los Angeles LASD West Ho  Los Angeles LASD Edelman  Los Angeles LASD Lancaste  Los Angeles Bell City Jail  Los Angeles Bell Gardens Pel  Los Angeles Bell Gardens Pel  Los Angeles Burbank Police		IJ	1027	Training, Personnel & Management
Los Angeles LASD Lakewoo  Los Angeles LASD Lost Hills  Los Angeles LASD Norwalk  Los Angeles LASD Palmdale  Los Angeles LASD Pico Rive  Los Angeles LASD San Dimi  Los Angeles LASD Santa Cla  Los Angeles LASD Temple (  Los Angeles LASD Walnut S  Los Angeles LASD West Ho  Los Angeles LASD Edelman  Los Angeles LASD Lancaste  Los Angeles Bell City Jail  Los Angeles Bell Gardens Pel  Los Angeles Bell Gardens Pel  Los Angeles Burbank Police	Otation	IJ	1032	Training, Personnel & Management
Los Angeles LASD Lost Hills Los Angeles LASD Norwalk Los Angeles LASD Palmdale Los Angeles LASD Pico Rive Los Angeles LASD San Dim: Los Angeles LASD Santa Cli Los Angeles LASD Temple Cli Los Angeles LASD Walnut S Los Angeles LASD West Ho Los Angeles LASD Edelman Los Angeles LASD Lancaste Los Angeles Bell City Jail Los Angeles Bell Gardens Pel Los Angeles Bell Gardens Pel Los Angeles Burbank Police	Station	IJ	1243	Food
Los Angeles LASD Lost Hills Los Angeles LASD Norwalk Los Angeles LASD Palmdale Los Angeles LASD Pico Rive Los Angeles LASD San Dim: Los Angeles LASD Santa Cli Los Angeles LASD Temple Cli Los Angeles LASD Walnut S Los Angeles LASD West Ho Los Angeles LASD Edelman Los Angeles LASD Lancaste Los Angeles Bell City Jail Los Angeles Bell Gardens Pel Los Angeles Bell Gardens Pel Los Angeles Burbank Police		IJ	1245	Food
Los Angeles LASD Lost Hills Los Angeles LASD Norwalk Los Angeles LASD Palmdale Los Angeles LASD Pico Rive Los Angeles LASD San Dim: Los Angeles LASD Santa Cli Los Angeles LASD Temple Cli Los Angeles LASD Walnut S Los Angeles LASD West Ho Los Angeles LASD Edelman Los Angeles LASD Lancaste Los Angeles Bell City Jail Los Angeles Bell Gardens Pel Los Angeles Bell Gardens Pel Los Angeles Burbank Police		IJ	1027	Training, Personnel & Management
Los Angeles LASD Norwalk Los Angeles LASD Palmdale Los Angeles LASD Pico Rive Los Angeles LASD San Dimi Los Angeles LASD Santa Cli Los Angeles LASD Temple ( Los Angeles LASD Walnut S Los Angeles LASD West Ho Los Angeles LASD Edelman Los Angeles LASD Lancaste Los Angeles Bell City Jail Los Angeles Bell Gardens Pe Los Angeles Bell Gardens Pe Los Angeles Burbank Police	od Station	IJ	1211	MMH Services
Los Angeles LASD Norwalk Los Angeles LASD Palmdale Los Angeles LASD Pico Rive Los Angeles LASD San Dimi Los Angeles LASD Santa Cli Los Angeles LASD Temple ( Los Angeles LASD Walnut S Los Angeles LASD West Ho Los Angeles LASD Edelman Los Angeles LASD Lancaste Los Angeles Bell City Jail Los Angeles Bell Gardens Pe Los Angeles Bell Gardens Pe Los Angeles Burbank Police		IJ	1280	Facility Sanitation & Safety
Los Angeles LASD Norwalk Los Angeles LASD Palmdale Los Angeles LASD Pico Rive Los Angeles LASD San Dimi Los Angeles LASD Santa Cli Los Angeles LASD Temple C Los Angeles LASD Walnut S Los Angeles LASD West Ho Los Angeles LASD Edelman Los Angeles LASD Lancaste Los Angeles Bell City Jail Los Angeles Bell Gardens Po Los Angeles Bell Gardens Po Los Angeles Burbank Police	s Station	IJ	1243	Food
Los Angeles LASD Pico Rive Los Angeles LASD San Dimi Los Angeles LASD Santa Cli Los Angeles LASD Temple C Los Angeles LASD Walnut S Los Angeles LASD West Ho Los Angeles LASD Edelman Los Angeles LASD Lancaste Los Angeles Bell City Jail Los Angeles Bell Gardens Pe Los Angeles Burbank Police	Station	IJ	1027	Training, Personnel & Management
Los Angeles LASD Pico Rive  Los Angeles LASD San Dimi  Los Angeles LASD Santa Cli  Los Angeles LASD Temple (  Los Angeles LASD Walnut S  Los Angeles LASD West Ho  Los Angeles LASD Edelman  Los Angeles LASD Lancaste  Los Angeles Bell City Jail  Los Angeles Bell Gardens Pel  Los Angeles Burbank Police	e Station	IJ	1056	Classification & Segregation
Los Angeles LASD San Dimi Los Angeles LASD Santa Cli Los Angeles LASD Temple ( Los Angeles LASD Walnut S Los Angeles LASD West Ho Los Angeles LASD Edelman Los Angeles LASD Lancaste Los Angeles Bell City Jail Los Angeles Bell Gardens Pelos Angeles Burbank Police	LASD Pico Rivera Station	IJ	1027	Training, Personnel & Management
Los Angeles LASD Santa Cla Los Angeles LASD Temple Cla Los Angeles LASD Walnut S Los Angeles LASD West Ho Los Angeles LASD Edelman Los Angeles LASD Lancaste Los Angeles Bell City Jail Los Angeles Bell Gardens Pel Los Angeles Burbank Police		IJ	1056	Classification & Segregation
Los Angeles LASD Santa Cla Los Angeles LASD Temple Cla Los Angeles LASD Walnut S Los Angeles LASD West Ho Los Angeles LASD Edelman Los Angeles LASD Lancaste Los Angeles Bell City Jail Los Angeles Bell Gardens Pel Los Angeles Burbank Police		IJ	207.1(d)	Welfare & Institutions Code
Los Angeles LASD Temple ( Los Angeles LASD Walnut S  Los Angeles LASD West Ho  Los Angeles LASD Edelman  Los Angeles LASD Lancaste  Los Angeles Bell City Jail  Los Angeles Bell Gardens Pelos Angeles Burbank Police	as Station-New	IJ	1027	Training, Personnel & Management
Los Angeles LASD Temple ( Los Angeles LASD Walnut S  Los Angeles LASD West Ho  Los Angeles LASD Edelman  Los Angeles LASD Lancaste  Los Angeles Bell City Jail  Los Angeles Bell Gardens Pelos Angeles Burbank Police		IJ	1027	Training, Personnel & Management
Los Angeles LASD Walnut S  Los Angeles LASD West Ho  Los Angeles LASD Edelman  Los Angeles LASD Lancaste  Los Angeles Bell City Jail  Los Angeles Bell Gardens Police  Los Angeles Burbank Police	arita Station	IJ	1056	Classification & Segregation
Los Angeles LASD Walnut S  Los Angeles LASD West Ho  Los Angeles LASD Edelman  Los Angeles LASD Lancaste  Los Angeles Bell City Jail  Los Angeles Bell Gardens Police  Los Angeles Burbank Police		IJ	1243	Food
Los Angeles LASD Walnut S  Los Angeles LASD West Ho  Los Angeles LASD Edelman  Los Angeles LASD Lancaste  Los Angeles Bell City Jail  Los Angeles Bell Gardens Police  Los Angeles Burbank Police	City Station	IJ	1027	Training, Personnel & Management
Los Angeles LASD West Ho  Los Angeles LASD Edelman  Los Angeles LASD Lancaste  Los Angeles Bell City Jail  Los Angeles Bell Gardens Police  Los Angeles Burbank Police	Sity Station	IJ	1056	Classification & Segregation
Los Angeles LASD Edelman  Los Angeles LASD Lancaste  Los Angeles Bell City Jail  Los Angeles Bell Gardens Police  Los Angeles Burbank Police	Station	IJ	1027	Training, Personnel & Management
Los Angeles LASD Edelman  Los Angeles LASD Lancaste  Los Angeles Bell City Jail  Los Angeles Bell Gardens Police  Los Angeles Burbank Police		IJ	1027	Training, Personnel & Management
Los Angeles LASD Edelman  Los Angeles LASD Lancaste  Los Angeles Bell City Jail  Los Angeles Bell Gardens Police  Los Angeles Burbank Police	allywood Station	IJ	1032	Training, Personnel & Management
Los Angeles LASD Lancaste  Los Angeles Bell City Jail  Los Angeles Bell Gardens Police  Los Angeles Burbank Police	nywood Station	IJ	1056	Classification & Segregation
Los Angeles LASD Lancaste  Los Angeles Bell City Jail  Los Angeles Bell Gardens Police  Los Angeles Burbank Police		IJ	1243	Food
Los Angeles LASD Lancaste  Los Angeles Bell City Jail  Los Angeles Bell Gardens Police  Los Angeles Burbank Police	Children's Ct	CH	1280	Facility Sanitation & Safety
Los Angeles Bell City Jail Los Angeles Bell Gardens Police Los Angeles Burbank Police	TOTILIAICITS OL.	CH	2.22	Physical Plant 470A
Los Angeles Bell City Jail Los Angeles Bell Gardens Police Los Angeles Burbank Police	er Station	IJ	1027	Training, Personnel & Management
Los Angeles Bell Gardens Police  Burbank Police		IJ	1267	Inmate Clothing and Personal Hygiene
Los Angeles Bell Gardens Police  Burbank Police		IJ	1028	Training, Personnel & Management
Los Angeles Burbank Police		IJ	1046	Records & Public Information
<u> </u>	•	IJ	1021	Training, Personnel & Management
Los Angeles Covina City Jail	Facility	IJ	1021	Training, Personnel & Management
J. I. J.	I	IJ	1024	Training, Personnel & Management
		IJ	1028	Training, Personnel & Management
1		IJ	1029	Training, Personnel & Management
		IJ	1032	Training, Personnel & Management
Los Angeles El Segundo Cit	El Segundo City Jail	IJ	1046	Records & Public Information
		IJ IJ	1062 2.5	Inmate Programs & Services Physical Plant 470A

County	Facility Name	Facility Type	Standard*	Article
oc Angolos	Hawthorne City Jail	IJ	1243	Food
_os Angeles	Hawthome City Jan	IJ	3.5	Physical Plant 470A
os Angeles	Hermosa Beach City Jail	IJ	1243	Food
os Angeles	L.A. Airport Police	THJ	1032	Training, Personnel & Management
Madera	Madera Adult Correctional Fac	II	1027	Training, Personnel & Management
viauera	IMadera Addit Correctional Fac	II	1055	Classification & Segregation
Madera	Chowchilla Police Department	THJ	1024	Training, Personnel & Management
viauera	Chowchina Police Department	THJ	1027	Training, Personnel & Management
Madera	Oakhurst Sheriff's Substation	THJ	2.22	Physical Plant 470A
Marin	Sausalito PD Temporary Holding	TH	1024	Training, Personnel & Management
		II	2.6	Physical Plant 470A
		II	2.8	Physical Plant 470A
Mendocino	Mendocino Adult Det. Facility	II	2.9	Physical Plant 470A
		II	3.5	Physical Plant 470A
		II	8227	Physical Plant 470A
Mendocino	Fort Bragg Justice Center	THJ	1024	Training, Personnel & Management
Mendocino	John Latorraca Correctional Center	II	2.10	Physical Plant 470A
		II	1027	Training, Personnel & Management
		II	1032	Training, Personnel & Management
Modoc	Modoc County Jail	II	2.6	Physical Plant 470A
	,	II	2.8	Physical Plant 470A
		II	2.9	Physical Plant 470A
Modoc	Modoc County Court holding	CH	1032	Training, Personnel & Management
	Monterey County Jail	II	1056	Classification & Segregation
		II	2.5	Physical Plant 470A
Monterey		II	2.6	Physical Plant 470A
		II	2.8	Physical Plant 470A
Monterey	Monterey County Rehabilitation	II	2.8	Physical Plant 470A
Monterey	Soledad Police Department	THJ	1027	Training, Personnel & Management
Monterey	King City Jail	THJ	1027	Training, Personnel & Management
Napa	Napa County Jail	II	2.5	Physical Plant 470A
Orange	Orange County Mens Jail	ii ii	2.8	Physical Plant 470A
Orange	Intake Release Center	II	2.6	Physical Plant 470A
Orange	Orange County Women's Jail	ii	2.8	Physical Plant 470A
orango		ii	2.8	Physical Plant 470A
Orange	James A Musick Facilities	ii ii	2.9	Physical Plant 470A
		II	2.6	Physical Plant 470A
		II	2.7	Physical Plant 470A
Orange	Theo Lacy	ii	2.8	Physical Plant 470A
		ii	2.9	Physical Plant 470A
		IJ	1055	Classification & Segregation
Orange	Anaheim City Jail	IJ	1056	Classification & Segregation
Orango	Triancim Only Jan	IJ	2.2	Physical Plant 470A
Orange	Santa Ana Police Facility	II	1056	Classification & Segregation
Placer	Placer County Main Jail	II	1230	MMH Services
IdUEI	•	11	1230	MMH Services
Placer	Tahoe City Jail	1	1245	Food
			1027	Training, Personnel & Management
			1029 1056	Training, Personnel & Management Classification & Segregation
Plumas	Plumas County Jail	II II		
Plumas	Plumas County Jail	II	1058	Classification & Segregation
Plumas	Plumas County Jail			

County	Facility Name	Facility Type	Standard*	Article
		II	2.8	Physical Plant 470A
Riverside	Larry D. Smith Correctional Facility	II	2.9	Physical Plant 470A
		II	3.4	Physical Plant 470A
		II	2.8	Physical Plant 470A
Riverside	Southwest Detention Center	П	2.9	Physical Plant 470A
		П	3.4	Physical Plant 470A
		П	2.8	Physical Plant 470A
Riverside	Blythe Jail	П	2.9	Physical Plant 470A
		П	3.4	Physical Plant 470A
Riverside	Family Law Courts	CH	2.22	Physical Plant 470A
		П	2.8	Physical Plant 470A
Riverside	Indio Jail	П	2.9	Physical Plant 470A
Riverside	Illulo Jali	II	3.11	Physical Plant 470A
		II	3.4	Physical Plant 470A
Diverside	Cathadral City Palica Part	THJ	1024	Training, Personnel & Management
Riverside	Cathedral City Police Dept.	THJ	207.1(d)	Welfare & Institutions Code
Riverside	Corona City Jail	IJ	207.1(d)	Welfare & Institutions Code
Riverside	Palm Springs City Jail	THJ	207.1(d)	Welfare & Institutions Code
	. 5	THJ	1024	Training, Personnel & Management
<b>5</b>		THJ	1027	Training, Personnel & Management
Riverside	Desert Hot Springs Police Dept	THJ	1028	Training, Personnel & Management
		THJ	2.22	Physical Plant 470A
		II.	1056	Classification & Segregation
San Benito	San Benito Adult Detention	il ii	2.8	Physical Plant 470A
		il ii	2.9	Physical Plant 470A
San Bernardino	San Bernardino Central Detention Center	II	8227	Physical Plant 470A
San Diego	San Diego Central Jail	II	2.2	Physical Plant 470A
	_	<u> </u>	2.7	Physical Plant 470A
San Diego	South Bay Detention Facility	<u> </u>	2.7	Physical Plant 470A
	-	<u> </u>	2.7	Physical Plant 470A
	-	<u>II</u>	2.8	Physical Plant 470A
San Diego	George Bailey Detention Facility	<u>II</u>	2.9	Physical Plant 470A
		<u>II</u>	3.1	Physical Plant 470A
		II	3.2	Physical Plant 470A
	Coronado Police Department	THJ	1027	Training, Personnel & Management
	San Francisco County Jail #2	II	1025	Training, Personnel & Management
San Francisco	San Francisco Co Jail #1	TH	1025	Training, Personnel & Management
San Francisco	San Francisco County Jail #4	II	1025	Training, Personnel & Management
	,	II	2.6	Physical Plant 470A
San Francisco	San Francisco Co. Jail #5	II	1025	Training, Personnel & Management
	<u> </u>	II	1055	Classification & Segregation
San Francisco	San Francisco County Jail #6	II	1057	Classification & Segregation
oan i ranoloco	Later randices estating dail #6	II	1209	MMH Services
		II	1217	MMH Services
San Joaquin	San Joaquin County Honor Farm	II	2.8	Physical Plant 470A
San Joaquin	Escalon Police Department	THJ	1024	Training, Personnel & Management
San Joaquin	Tracy Police Department	THJ	1032	Training, Personnel & Management
		II	1056	Classification & Segregation
		II	1204	MMH Services
	ļ	II	1205	MMH Services
San Luis Obispo	San Luis Obispo County Jail	II	1206	MMH Services
		il ii	1214	MMH Services
		<u>;;</u>	1217	MMH Services

County	Facility Name	Facility Type	Standard*	Article
		II	1065	Inmate Programs & Services
San Mateo	Maguiro Correctional Escility	II	2.6	Physical Plant 470A
Sail Maleo	Maguire Correctional Facility	II	2.9	Physical Plant 470A
		II	8227	Physical Plant 470A
San Mateo	San Bruno Police Department	THJ	207.1(d)	Welfare & Institutions Code
San Mateo	So San Francisco Police Dept.	THJ	1032	Training, Personnel & Management
San Mateo	San Mateo Police Department	THJ	207.1(d)	Welfare & Institutions Code
		THJ	1027	Training, Personnel & Management
San Mateo	Pacifica Police Department	THJ	1029	Training, Personnel & Management
San Maleo	Facilica Folice Department	THJ	1032	Training, Personnel & Management
		THJ	1046	Records & Public Information
		II	1056	Classification & Segregation
Canta Darbara	Conto Dorbaro County Main Joil	II	2.8	Physical Plant 470A
Santa Barbara	Santa Barbara County Main Jail	II	2.9	Physical Plant 470A
		II	8227	Physical Plant 470A
Santa Barbara	Santa Barbara Superior CH	CH	1032	Training, Personnel & Management
Santa Barbara	Medium Security Facility	II	2.8	Physical Plant 470A
Santa Barbara	Lompoc Court Holding Facility	СН	1032	Training, Personnel & Management
0 1 0 1	Santa Maria Superior Court Holding			
Santa Barbara	Facility	СН	1032	Training, Personnel & Management
Santa Clara	Santa Clara County Main Jail	П	3.11	Physical Plant 470A
	,	TH	2.2	Physical Plant 470A
		TH	2.22	Physical Plant 470A
Santa Clara	San Jose Police Department	TH	3.1	Physical Plant 470A
ourna orara	Can occo i chec Boparanone	TH	3.3	Physical Plant 470A
		TH	3.6	Physical Plant 470A
		11	2.9	Physical Plant 470A
Santa Cruz	Santa Cruz CountyJail	ii ii	3.1	Physical Plant 470A
Garita Graz	Garita Graz Gourity Gair	11	3.4	Physical Plant 470A
		ll II	2.6	Physical Plant 470A
		"	2.7	Physical Plant 470A
Solano	Claybank Facility	"	2.7	Physical Plant 470A
		"	3.11	Physical Plant 470A
Calana	Solano Co. Justice Center Cts	CHJ	2.2	Physical Plant 470A
Solano	Stanislaus County Men's Jail			Physical Plant 470A
Stanislaus	Stariisiaus Courity Merrs Jaii	II II	2.6	1 7
Sutter	Sutter County Jail	II	1027	Training, Personnel & Management
	-	ll II	1056	Classification & Segregation
		ll	1027	Training, Personnel & Management
Trinity	Trinity Co. Detention Facility	ll	1056	Classification & Segregation
,		ll	2.6	Physical Plant 470A
		ll	8227	Physical Plant 470A
Tulare	Dinuba Police Department	TH	1024	Training, Personnel & Management
Tulare	Porterville Police Department	THJ	1046	Records & Public Information
Tuolumne	Tuolumne County Jail	II	1056	Classification & Segregation
		II	8227	Physical Plant 470A
Ventura	Ventura County Main Jail	II	1216	MMH Services
	•	II	2.9	Physical Plant 470A
Ventura	Todd Road Jail	II	2.9	Physical Plant 470A
Ventura	Ventura JJ Center Court	CH	1024	Training, Personnel & Management
		II	1241	Food
Volo	Monroe Detention Center	II	1243	Food
Yolo	IMOUNDE DETENTION CENTER	II	1248	Food
		II	2.6	Physical Plant 470A

County	Facility Name	Facility Type	Standard*	Article
Yolo	Leinberger Center	II	1241	Food
		П	1243	Food
		П	1248	Food
		П	2.8	Physical Plant 470A
Yuba	Yuba County Jail	П	1055	Classification & Segregation
		II	1200	MMH Services

#### **EXPLANATION OF RESULTS**

The following pages contain the Jail Profile Survey (JPS) results for the Fourth Quarter of Calendar Year 2015. Page 2 contains the quarterly totals based upon the monthly and quarterly data submitted to us by the participating jurisdictions. The information below provides explanations and clarifications of the data presented.

#### Page 2

- Unless otherwise noted, projected totals are based upon the average per day for the variable in question. For example, there was an average of 73,891 inmates per day in local jails (excluding Type I's) during October through December 2015.
- For some variables (other than "ADP"), we did not receive complete data from all jurisdictions. In such instances, we used statistical procedures to estimate the statewide total.
- The number of "Bookings Per Month" is the average of the monthly totals for October, November, and December 2015.
- For the following variables, the numbers presented are the totals as of the mid-quarter (i.e., November 15, 2015): "Pretrial Release", "Early Release", "2 Strike Inmates", "3 Strike Inmates", "Felony Warrants", "Misdemeanor Warrants", "Juveniles in Custody", and "Criminal / Illegal Aliens [undocumented aliens]".
- "Assaults On Staff" are defined as the total number of serious inmate assaults on staff (resulting in a crime report), statewide, during the Fourth Quarter of Calendar Year 2015.
- Note: Totals are subject to slight variation due to rounding.

#### Please note:

- ➤ **Proposition 47** was voted into law on November 4, 2014, reducing penalties for certain low-level drug and property crimes from felony to misdemeanor.
- ➤ Each quarter, every county with Type II, III, and IV detention facilities submits their data to the BSCC. While we make every effort to review data for accuracy, including contacting individual counties for clarification, the BSCC cannot be responsible for data reporting errors made at the county level. This survey results report presents county data at the specific point in time in which it was posted (June 24, 2016). However, upon request of the county, data can be updated as needed.
- The JPS Quarterly Report has been published on the BSCC website in its current form since 2004. As of the Second Quarter 2015 JPS data posting, historical graphs and comments will no longer be included within the report. In an effort to create a better experience for users, the historical graphs will be transitioned over into our Tableau Public Dashboard, "Jail Population Trends." (<a href="http://www.bscc.ca.gov/m\_data&research.php">http://www.bscc.ca.gov/m\_data&research.php</a>). By transitioning into the use of our existing Jail Population Trends Dashboard, users will see newly added visualizations that mimic those graphs previously featured in the Quarterly Report. These summary graphs include statewide data for particular JPS variables (i.e. Average Daily Population, Non-Sentenced & Sentenced ADP, etc), without jurisdiction exclusions seen in other dashboard tabs. Users can control these statewide graphs and exclude/include specific counties to create custom visualizations. The source data for these visualizations is the same data found in the JPS Online Querying tool (<a href="https://app.bscc.ca.gov/jog//jps/QuerySelection.asp">https://app.bscc.ca.gov/jog//jps/QuerySelection.asp</a>).

## BOARD OF STATE AND COMMUNITY CORRECTIONS JAIL PROFILE SURVEY

### Reporting Period: October to December, 2015

#### **County Jail Populations**

ADP <sup>a</sup>	73,891 <sup>b</sup>
Holding Areas	1,165
Average "Under the Roof" c	75,056 <sup>d</sup>
Highest One Day Count	78,388 <sup>e</sup>

#### **County Jail Populations**

Felony	62,459
Misdemeanor	11,432
Total	73,891
Non-Sentenced Males	41,231
Non-Sentenced Females	5,677
Sentenced Males	22,956
Sentenced Females	4,027
Total	73,891
Maximum Security Inmates	22,660
Medium Security Inmates	32,250
Minimum Security Inmates	18,981
Total	73,891

#### **Inmates From Other Jurisdictions**

Housed on Federal Contract	2,948
Housed on Contract with CDC	10
From Other Counties on Contract	208
Awaiting Transport	1,501
Total	4,667

#### **Special Use Beds**

Medical Beds	1,210
Mental Health Beds	2,654

#### Released Per Month Due to Lack of Space

Pretrial Release	6,053 <sup>f</sup>	
Early Release		2,809 <sup>f</sup>
	Total	8,862

#### Inmates with 2 and 3 Strikes

2 Strike Inmates		4,696 <sup>g</sup>
3 Strike Inmates		1,139 <sup>g</sup>
	Total	5,835

#### **Unserved Warrants**

Felony Warrants		265,713 <sup>g</sup>
Misdemeanor Warrants		1,440,202 <sup>g</sup>
	Total	1,705,915

#### Other Jail Profile Survey Variables

73,670 <sup>f</sup>
0 <sup>f</sup>
6,196
403

- a. The Average Daily Population for all jurisdictions (excluding Type I's) does not include inmates in holding areas.
- b. Unless otherwise indicated, the numbers reported are the average across the days in the quarter.
- c. "Under the Roof" is the sum of the Average Daily Population plus the average daily number of inmates in Holding Areas.
- d. Totals may not be the exact sum of the subtotals due to rounding.
- e. The sum of all Highest One Day inmate population counts from all jurisdictions.
- f. These data are collected on a monthly basis, this figure is an average of the total numbers collected each month during this quarter.
- g. These data are one-day snapshots collected at the end of the quarter.

#### Jail Profile Survey - 2015 4th Quarter Results

## **Jail Profile Survey**

2015

#### **Average Daily Population**

10 Year Summary									
2005	2006	2007	2008	2009	2010	2011	2012	2013	2014
79,705	81,104	83,184	82,397	80,865	73,444	71,015	77,818	81,818	81,551

#### **Quarterly Results**

			•		
	Q1	Q2	Q3	Q4	Average
2014	82,527	83,121	82,923	77,673	81,551
2015	72,884	73,489	74,429	73,891	73,678

#### **Non-sentenced ADP**

10 Year Summary									
2005	2006	2007	2008	2009	2010	2011	2012	2013	2014
53,357	54,585	56,571	56,232	54,589	52,059	49,705	48,975	51,296	50,806

#### **Quarterly Results**

		-			
	Q1	Q2	Q3	Q4	Average
2014	51,488	51,763	51,865	48,132	50,806
2015	45,419	46,044	46,981	46,907	46,344

#### **Sentenced ADP**

10 Year Summary										
2005	2006	2007	2008	2009	2010	2011	2012	2013	2014	
26,347	26,519	26,613	26,165	26,277	21,385	21,310	28,844	30,522	30,746	

#### **Quarterly Results**

	Q1	Q2	Q3	Q4	Average
2014	31,039	31,358	31,058	29,541	30,746
2015	27,465	27,445	27,447	26,984	27,334

## **Jail Profile Survey**

2015

#### **Percentage Non-sentenced**

10 Year Summary													
2005	2006	2007	2008	2009	2010	2011	2012	2013	2014				
67%	67%	68%	68%	68%	71%	70%	63%	63%	62%				

#### **Quarterly Results**

	Q1	Q2	Q3	Q4	Average
2014	62%	62%	63%	62%	62%
2015	62%	63%	63%	63%	63%

#### **Average Number of Persons Booked Per Month**

10 Year Summary											
	2005	2006	2007	2008	2009	2010	2011	2012	2013	2014	
	107,120	106,868	108,238	107,086	101,223	96,460	88,614	87,560	86,718	86,855	

#### **Quarterly Results**

	Q1	Q2	Q3	Q4	Average
2014	86,375	91,107	91,525	78,449	86,855
2015	79,774	80,791	82,262	73,670	79,116

#### **Average Length Of Stay**

				-	_	,						
10 Year Summary												
2005	2006	2007	2008	2009	2010	2011	2012	2013	2014			
20.5	22.5	21.4	19.4	20.0	17.9	17.5	21.3	22.1	21.6			

#### **Quarterly Results**

	Q1	Q2	Q3	Q4	Average
2014	22.1	22.0	20.5	22.0	21.6
2015	21.3	21.7	20.8	22.8	21.7

## **Average Daily Population**

#### Non-sentenced / Sentenced Male / Female

California County Jails - For Months Of October - December 2015

			N	lon-sent	enced			Sentenced						
		Male	,	Fema	le	Tota	ıl	Male	е	Fema	le	Tota	ıl	Total
	<u>Jurisdiction</u>	<u>#</u>	<u>%</u>	<u>#</u>	<u>%</u>	<u>#</u>	<u>%</u>	<u>#</u>	<u>%</u>	<u>#</u>	<u>%</u>	<u>#</u>	<u>%</u>	<u>#</u>
1.	Alameda Sheriff's Dept.	2,104	92%	192	8%	2,296	86%	324	87%	48	13%	372	14%	2,667
2.	Amador Sheriff's Dept.	42	83%	9	17%	51	56%	32	81%	8	19%	40	44%	91
3.	Butte Sheriff's Dept.	298	86%	48	14%	346	59%	204	85%	35	15%	239	41%	585
4.	Calaveras Sheriff's Dept.	40	79%	10	21%	50	54%	31	72%	12	28%	42	46%	93
5.	Colusa Sheriff's Dept.	48	90%	6	10%	54	62%	28	84%	5	16%	34	38%	88
6.	Contra Costa Sheriff's Dept.	945	86%	148	14%	1,093	77%	279	88%	39	12%	318	23%	1,411
7.	Del Norte Sheriff's Dept.	42	82%	9	18%	51	55%	34	82%	8	18%	42	45%	93
8.	El Dorado Sheriff's Dept.	174	84%	34	16%	209	53%	155	82%	33	18%	188	47%	397
9.	Fresno Sheriff's Dept.	1,572	89%	192	11%	1,764	67%	723	85%	128	15%	851	33%	2,616
10.	Glenn Sheriff's Dept.	40	76%	12	24%	52	55%	35	81%	8	19%	43	45%	95
11.	Humboldt Sheriff's Dept.	196	87%	30	13%	226	68%	95	89%	12	11%	106	32%	332
12.	Imperial Sheriff's Dept.	276	88%	39	12%	315	61%	180	89%	22	11%	202	39%	517
13.	Inyo Sheriff's Dept.	22	88%	3	12%	25	38%	31	76%	10	24%	41	62%	66
14.	Kern Sheriff's Dept.	1,316	89%	158	11%	1,474	62%	768	85%	132	15%	900	38%	2,375
15.	Kings Sheriff's Dept.	384	86%	64	14%	448	94%	21	71%	9	29%	29	6%	477
16.	Lake Sheriff's Dept.	135	87%	21	13%	156	55%	103	82%	23	18%	125	45%	281
17.	Lassen Sheriff's Dept.	38	83%	8	17%	46	48%	38	76%	12	24%	50	52%	96
18.	Los Angeles Sheriff's Dept.	8,103	88%	1,138	12%	9,241	57%	6,074	86%	983	14%	7,056	43%	16,297
19.	Madera Corrections Dept.	254	87%	38	13%	293	79%	67	86%	11	14%	78	21%	371
20.	Marin Sheriff's Dept.	174	85%	32	15%	206	73%	63	84%	12	16%	75	27%	281
21.	Mariposa Sheriff's Dept.	22	81%	5	19%	27	59%	16	89%	2	11%	18	41%	45
22.	Mendocino Sheriff's Dept.	148	86%	23	14%	172	58%	103	82%	23	18%	126	42%	298
23.	Merced Sheriff's Dept.	603	90%	66	10%	669	94%	39	93%	3	7%	42	6%	711
24.	Modoc Sheriff's Dept.	8	72%	3	28%	11	46%	10	84%	2	16%	12	54%	23
25.	Mono Sheriff's Dept.	11	94%	1	6%	12	51%	9	77%	3	23%	12	49%	24
26.	Monterey Sheriff's Dept.	536	89%	66	11%	601	64%	290	85%	52	15%	342	36%	943
27.	Napa Corrections Dept.	104	89%	13	11%	116	73%	39	90%	4	10%	44	27%	160
28.	Nevada Sheriff's Dept.	134	80%	34	20%	167	74%	47	83%	10	17%	57	26%	225
29.	Orange Sheriff's Dept.	2,726	89%	342	11%	3,068	52%	2,421	86%	397	14%	2,818	48%	5,886
30.	Placer Sheriff's Dept.	392	90%	45	10%	437	67%	166	76%	52	24%	218	33%	654
31.	Plumas Sheriff's Dept.	29	77%	9	23%	38	71%	12	75%	4	25%	16	29%	54
32.	Riverside Sheriff's Dept.	2,099	90%	244	10%	2,343	63%	1,186	86%	186	14%	1,372	37%	3,715
33.	Sacramento Sheriff's Dept.	1,759	90%	189	10%	1,949	49%	1,812	89%	225	11%	2,037	51%	3,986
34.	San Benito Sheriff's Dept.	88	88%	12	12%	100	76%	25	80%	6	20%	31	24%	131
35.	San Bernardino Sheriff's Dept.	3,539	86%	574	14%	4,113	79%	851	80%	213	20%	1,064	21%	5,176

## **Average Daily Population**

#### Non-sentenced / Sentenced Male / Female

California County Jails - For Months Of October - December 2015

		Non-sentenced				Sentenced								
		Male	9	Fema	le	Tota	al	Mal	е	Fema	le	Tota	ı	Total
	<u>Jurisdiction</u>	<u>#</u>	<u>%</u>	<u>#</u>	<u>%</u>	<u>#</u>	<u>%</u>	<u>#</u>	<u>%</u>	<u>#</u>	<u>%</u>	<u>#</u>	<u>%</u>	<u>#</u>
36.	San Diego Sheriff's Dept.	2,238	85%	400	15%	2,638	51%	2,088	83%	421	17%	2,509	49%	5,147
37.	San Diego Work Furlough	17	89%	2	11%	19	8%	135	64%	76	36%	210	92%	229
38.	San Francisco Sheriff's Dept.	952	91%	97	9%	1,049	85%	168	91%	17	9%	184	15%	1,233
39.	San Joaquin Sheriff's Dept.	784	90%	90	10%	874	70%	317	85%	58	15%	375	30%	1,249
40.	San Luis Obispo Sheriff's Dept	219	88%	31	12%	250	48%	230	85%	41	15%	271	52%	521
41.	San Mateo Sheriff's Dept.	495	89%	61	11%	556	62%	295	86%	48	14%	342	38%	898
42.	Santa Ana Police Dept.	247	77%	74	23%	320	100%	0	0%	0	0%	0	0%	320
43.	Santa Barbara Sheriff's Dept.	615	87%	92	13%	707	73%	220	86%	37	14%	257	27%	964
44.	Santa Clara Corrections Dept.	2,311	89%	292	11%	2,603	73%	807	85%	146	15%	953	27%	3,556
45.	Santa Cruz Sheriff's Dept.	229	84%	44	16%	273	72%	93	87%	14	13%	107	28%	380
46.	Shasta Sheriff's Dept.	213	85%	39	15%	251	77%	61	84%	12	16%	73	23%	324
47.	Siskiyou Sheriff's Dept.	82	90%	9	10%	91	90%	10	100%	0	0%	10	10%	102
48.	Solano Sheriff's Dept.	645	88%	92	12%	737	79%	165	86%	26	14%	191	21%	929
49.	Sonoma Sheriff's Dept.	479	86%	77	14%	556	54%	386	83%	79	17%	465	46%	1,021
50.	Stanislaus Sheriff's Dept.	733	91%	72	9%	806	71%	282	85%	49	15%	331	29%	1,136
51.	Sutter Sheriff's Dept.	134	81%	31	19%	165	70%	55	77%	16	23%	71	30%	236
52.	Tehama Sheriff's Dept.	88	85%	16	15%	104	54%	73	81%	17	19%	90	46%	194
53.	Trinity Sheriff's Dept.	38	86%	6	14%	44	78%	11	84%	2	16%	13	22%	56
54.	Tulare Sheriff's Dept.	790	87%	116	13%	906	59%	543	85%	97	15%	640	41%	1,546
55.	Tuolumne Sheriff's Dept.	82	75%	27	25%	109	76%	27	78%	8	22%	35	24%	144
56.	Ventura Sheriff's Dept.	901	87%	131	13%	1,032	62%	527	84%	104	16%	631	38%	1,663
57.	Yolo Sheriff's Dept.	236	88%	32	12%	269	71%	94	86%	15	14%	108	29%	377
58.	Yuba Sheriff's Dept.	299	91%	31	9%	330	82%	57	79%	15	21%	72	18%	402
	Statewide	41,230	88%	5.677	12%	46.907	63%	22,956	85%	4.027	15%	26.984	37%	73,890

#### Jail Populations: Quarter 4, 2014 Versus Quarter 4, 2015

Jurisdiction	Qtr 4, 2014	Qtr 4, 2015	Qtr 4, 2015 Minus Qtr 4, 2014	Qtr 4, 2014 To Qtr 4, 2015 % +/-	% of Total Increase or Decrease	Cum %	Cum Total
Santa Barbara Sheriff's Dept.	877	964	87	9.9%	26.8%	26.77%	87
Solano Sheriff's Dept.	900	929	29	3.2%	8.9%	35.69%	116
Humboldt Sheriff's Dept.	307	332	25	8.1%	7.7%	43.38%	141
Placer Sheriff's Dept.	633	654	21	3.3%	6.5%	49.85%	162
San Francisco Sheriff's Dept.	1,215	1,233	18	1.5%	5.5%	55.38%	180
Yuba Sheriff's Dept.	385	402	17	4.4%	5.2%	60.62%	197
Marin Sheriff's Dept.	268	281	13	4.9%	4.0%	64.62%	210
Sutter Sheriff's Dept.	224	237	13	5.8%	4.0%	68.62%	223
Contra Costa Sheriff's Dept.	1,401	1,411	10	0.7%	3.1%	71.69%	233
Plumas Sheriff's Dept.	45	55	10	22.2%	3.1%	74.77%	243
Santa Ana Police Dept.	310	320	10	3.2%	3.1%	77.85%	253
Calaveras Sheriff's Dept.	83	92	9	10.8%	2.8%	80.62%	262
Tehama Sheriff's Dept.	186 577	195 585	9 8	4.8% 1.4%	2.8%	83.38%	271 279
Butte Sheriff's Dept. Colusa Sheriff's Dept.	80	88	8	10.0%	2.5% 2.5%	85.85% 88.31%	287
Ventura Sheriff's Dept.	1,656	1,663	7	0.4%	2.2%	90.46%	294
Imperial Sheriff's Dept.	513	518	5	1.0%	1.5%	92.00%	299
Nevada Sheriff's Dept.	219	224	5	2.3%	1.5%	93.54%	304
Trinity Sheriff's Dept.	52	57	5	9.6%	1.5%	95.08%	309
Mariposa Sheriff's Dept.	42	46	4	9.5%	1.2%	96.31%	313
Siskiyou Sheriff's Dept.	99	102	3	3.0%	0.9%	97.23%	316
Tuolumne Sheriff's Dept.	141	144	3	2.1%	0.9%	98.15%	319
El Dorado Sheriff's Dept.	393	396	3	0.8%	0.9%	99.08%	322
Inyo Sheriff's Dept.	66	67	1	1.5%	0.3%	99.38%	323
Amador Sheriff's Dept.	89	90	1	1.1%	0.3%	99.69%	324
Mendocino Sheriff's Dept.	296	297	1	0.3%	0.3%	100.00%	325
Del Norte Sheriff's Dept.	93	93	0	0.0%	0.0%	100.00%	325
Mono Sheriff's Dept.	24	24	0	0.0%	0.0%	100.00%	325
San Benito Sheriff's Dept.	134	131	-3	-2.2%	0.1%	0.07%	-3
Sierra Sheriff's Dept.	4		-4	-100.0%	0.1%	0.17%	-7
Lassen Sheriff's Dept.	101	97	-4	-4.0%	0.1%	0.27%	-11
Modoc Sheriff's Dept.	28	22	-6	-21.4%	0.1%	0.41%	-17
Shasta Sheriff's Dept.	332	324	-8	-2.4%	0.2%	0.61%	-25
Glenn Sheriff's Dept.	104	95	-9	-8.7%	0.2%	0.83%	-34
San Mateo Sheriff's Dept.	912	898	-14	-1.5%	0.3%	1.17%	-48
Napa Corrections Dept.	177	161	-16	-9.0%	0.4%	1.56%	-64
Stanislaus Sheriff's Dept.	1,161	1,136	-25	-2.2%	0.6%	2.17%	-89
Lake Sheriff's Dept. Santa Cruz Sheriff's Dept.	307 417	281 381	-26 -36	-8.5% -8.6%	0.6%   0.9%	2.80% 3.67%	-115 -151
Yolo Sheriff's Dept.	417	377	-36	-9.6%	1.0%	4.65%	-151 -191
Sonoma Sheriff's Dept.	1,063	1,021	-42	-4.0%	1.0%	5.67%	-233
Monterey Sheriff's Dept.	988	943	-45	-4.6%	1.1%	6.77%	-233
Ventura Work Furlough	62	943	-62	-100.0%	1.5%	8.27%	-340
Kings Sheriff's Dept.	542	477	-65	-12.0%	1.6%	9.86%	-405
Madera Corrections Dept.	437	371	-66	-15.1%	1.6%	11.46%	-471
San Luis Obispo Sheriff's Dept.	603	521	-82	-13.6%	2.0%	13.46%	-553
San Joaquin Sheriff's Dept.	1,348	1,249	-99	-7.3%	2.4%	15.87%	-652
Fresno Sheriff's Dept.	2,728	2,616	-112	-4.1%	2.7%	18.59%	-764
Sacramento Sheriff's Dept.	4,099	3,986	-113	-2.8%	2.8%	21.34%	-877
Tulare Sheriff's Dept.	1,663	1,546	-117	-7.0%	2.8%	24.19%	-994
Merced Sheriff's Dept.	840	711	-129	-15.4%	3.1%	27.33%	-1,123
San Diego Work Furlough	370	229	-141	-38.1%	3.4%	30.76%	-1,264
Kern Sheriff's Dept.	2,537	2,374	-163	-6.4%	4.0%	34.73%	-1,427
Riverside Sheriff's Dept.	3,917	3,715	-202	-5.2%	4.9%	39.64%	-1,629
San Diego Sheriff's Dept.	5,402	5,147	-255	-4.7%	6.2%	45.85%	-1,884
San Bernardino Sheriff's Dept.	5,440	5,176	-264	-4.9%	6.4%	52.28%	-2,148
Orange Sheriff's Dept.	6,151	5,886	-265	-4.3%	6.4%	58.72%	-2,413
Alameda Sheriff's Dept.	3,021	2,667	-354	-11.7%	8.6%	67.34%	-2,767
Santa Clara Corrections Dept.	3,925	3,557	-368	-9.4%	9.0%	76.30%	-3,135
Los Angeles Sheriff's Dept.	17,272	16,298	-974	-5.6%	23.7%	100.00%	-4,109
	77,676	73,892	-3,784	Note: Totals s	ubject to slight va	riation due to ro	ounding

Total Increase: 325
Total Decrease: -4,109

Board of State and Community Corrections - Jail Profile Survey - Fourth Quarter Calendar Year 2015

#### INTERPRETATION OF TABLE

Jail Populations: Fourth Quarter Calendar Year 2014 versus
Fourth Quarter Calendar Year 2015 (page 5)

#### This table:

- summarizes the Average Daily Population (ADP) results for the 60 jurisdictions in California reporting data from Type II, III, and IV jails;
- summarizes jurisdiction ADP results for the most recent quarter (third column from left);
- compares jurisdiction ADP for the most recent quarter with the same quarter last year (second column from left);
- ranks the jurisdictions in terms of gains or losses in ADP from high to low (fourth column from left):
- lists the percentage of growth or decline in ADP for each jurisdiction (fifth column from left);
- lists the percentage of the overall state increase or decrease in ADP that is represented by each jurisdiction (sixth column from left);
- lists by jurisdiction the cumulative percentage increase and decrease in the state ADP (seventh column from left), starting with the jurisdiction with the largest percentage of increase and proceeding to the jurisdiction with the largest percentage of decrease;
- lists by jurisdiction the cumulative total increase and decrease in the state ADP (eighth column from left), starting with the jurisdiction with the highest increase first and proceeding to the jurisdiction with the highest decrease last; and,
- lists the jurisdictions that experienced decreases in their ADP as shaded.

#### Some important conclusions from this table are:

- 1. The two numbers at the bottom indicate the "Total Increase" in ADP (in this case 325) and "Total Decrease" in ADP -4,109). Specifically, the jurisdictions experiencing increases had a total increase of 325 ADP, and the jurisdictions experiencing decreases had a total decrease of -4,109 ADP. Subtracting -4,109 from 325 produces the overall decrease of -3,784 between the Fourth Quarter of Calendar Year 2014 and the Fourth Quarter of Calendar Year 2015.
- 2. The Santa Barbara's Sheriff's Department's ADP increase of 87 is 26.8% of the total increase of 325. Twenty Six jurisdictions had increases (Santa Barbara Sheriff's Department to Mendocino Sheriff's Department), with two jurisdiction (Del Norte Sheriff's Department and Mono Sheriff's Department) reporting no change. When you get to Mendocino Sheriff's Department, you have accounted for 100% of the increase (100% of the cumulative total of 325).
- 3. Jurisdictions that experienced a decrease in ADP are listed from smallest decrease to largest decrease (San Benito Sheriff's Department to Los Angeles Sheriff's Department). When you get to the bottom of the table, you have accounted for 100% of the total decrease of -4,109 inmates.
- 4. The cumulative percentage of ADP increase for the top four jurisdictions (Santa Barbara Sheriff's Department, Solano Sheriff's Department, Humboldt Sheriff's Department, and Placer Sheriff's Department) is 49.9%. Four jurisdictions (Orange Sheriff's Department, Alameda Sheriff's Department, Santa Clara Corrections Department, and Los Angeles Sheriff's Department) account for 47.7% of the total decrease.

#### Full List of Title 15 and 24 Minimum Standards

#### Link to entire Title 15 Minimum Standards

http://www.bscc.ca.gov/downloads/Adult\_Title\_15\_v2012-12.pdf

#### Link to entire Title 24 Minimum Standards:

http://www.bscc.ca.gov/downloads/Adult%20Title%2024%20Min%20Standards%20for%20Local%20Detention%20Facilities%202013.pdf

#### List of Title 15 Minimum Standards

#### ARTICLE 1. GENERAL INSTRUCTIONS

- § 1004. Severability.
- § 1005. Other Standards and Requirements.
- § 1006. Definitions.
- § 1007. Pilot Projects.
- § 1008. Alternate Means of Compliance.

#### ARTICLE 2. INSPECTION AND APPLICATION OF STANDARDS

- § 1010. Applicability of Standards.
- § 1012. Emergency Suspensions of Standards or Requirements.
- § 1013. Criminal History Information.
- § 1016. Contracts for Local Detention Facilities.
- § 1018. Appeal.

#### ARTICLE 3. TRAINING, PERSONNEL AND MANAGEMENT

- § 1020. Corrections Officer Core Course.
- § 1021. Jail Supervisory Training.
- § 1023. Jail Management Training.
- § 1024. Court Holding and Temporary Holding Facility Training.
- § 1025. Continuing Professional Training.
- § 1027. Number of Personnel.
- § 1028. Fire and Life Safety Staff.
- § 1029. Policy and Procedures Manual.
- § 1032. Fire Suppression Preplanning.

#### ARTICLE 4. RECORDS AND PUBLIC INFORMATION

- § 1040. Population Accounting.
- § 1041. Inmate Records.
- § 1044. Incident Reports.
- § 1045. Public Information Plan.
- § 1046. Death in Custody.
- § 1047. Serious Illness or Injury of a Minor in an Adult Detention Facility.

#### ARTICLE 5. CLASSIFICATION AND SEGREGATION

- § 1050. Classification Plan.
- § 1051. Communicable Diseases.
- § 1052. Mentally Disordered Inmates.

- § 1053. Administrative Segregation.
- § 1054. Administrative Removal-Type IV Facility.
- § 1055. Use of Safety Cell.
- § 1056. Use of Sobering Cell.
- § 1057. Developmentally Disabled Inmates.
- § 1058. Use of Restraint Devices.
- § 1059. DNA Collection, Use of Force.

#### ARTICLE 6. INMATE PROGRAMS AND SERVICES

- § 1061. Inmate Education Plan.
- § 1062. Visiting.
- § 1063. Correspondence.
- § 1064. Library Service.
- § 1065. Exercise and Recreation.
- § 1066. Books, Newspapers, Periodicals, and Writings.
- § 1067. Access to Telephone.
- § 1068. Access to the Courts and Counsel.
- § 1069. Inmate Orientation.
- § 1070. Individual/Family Service Programs.
- § 1071. Voting.
- § 1072. Religious Observances.
- § 1073. Inmate Grievance Procedure.

#### ARTICLE 7. DISCIPLINE

- § 1080. Rules and Disciplinary Penalties.
- § 1081. Plan for Inmate Discipline.
- § 1082. Forms of Discipline.
- § 1083. Limitations on Disciplinary Actions.
- § 1084. Disciplinary Records.

#### ARTICLE 8. MINORS IN JAILS

- § 1100. Purpose.
- § 1101. Restrictions on Contact with Adult Prisoners.
- § 1102. Classification.
- § 1103. Release Procedures.
- § 1104. Supervision of Minors.
- § 1105. Recreation Programs.
- § 1106. Disciplinary Procedures.
- § 1120. Education Program for Minors in Jails.
- § 1121. Health Education for Minors in Jails.
- § 1122. Reproductive Information and Services for Minors in Jails.
- § 1123. Health Appraisals/Medical Examinations for Minors in Jails.
- § 1124. Prostheses and Orthopedic Devices for Minors in Jails.
- § 1125. Psychotropic Medications for Minors in Jail.

## ARTICLE 9. MINORS IN TEMPORARY CUSTODY IN A LAW ENFORCEMENT FACILITY

- § 1140. Purpose.
- § 1141. Minors Arrested for Law Violations.
- § 1142. Written Policies and Procedures.
- § 1143. Care of Minors in Temporary Custody.
- § 1144. Contact Between Minors and Adult Prisoners.
- § 1145. Decision on Secure Custody.
- § 1146. Conditions of Secure Custody.
- § 1147. Supervision of Minors in Secure Custody Inside a Locked Enclosure.
- § 1148. Supervision of Minors in Secure Custody Outside of a Locked Enclosure.
- § 1149. Criteria for Non-Secure Custody.
- § 1150. Supervision of Minors in Non-Secure Custody.
- § 1151. Minors Under the Influence of Any Intoxicating Substance in Secure or Non-Secure Custody.

#### ARTICLE 10. MINORS IN COURT HOLDING FACILITIES

- § 1160. Purpose.
- § 1161. Conditions of Detention.
- § 1162. Supervision of Minors.
- § 1163. Classification.

#### ARTICLE 11. MEDICAL/MENTAL HEALTH SERVICES

- § 1200. Responsibility for Health Care Services.
- § 1202. Health Service Audits.
- § 1203. Health Care Staff Qualifications.
- § 1204. Health Care Staff Procedure.
- § 1205. Medical/Mental Health Records.
- § 1206. Health Care Procedures Manual.
- § 1206.5. Management of Communicable Diseases in a Custody Setting.
- § 1207. Medical Receiving Screening.
- § 1207.5. Special Mental Disorder Assessment.
- § 1208. Access to Treatment.
- § 1209. Mental Health Services and Transfer to Treatment Facility.
- § 1210. Individualized Treatment Plans.
- § 1211. Sick Call.
- § 1212. Vermin Control.
- § 1213. Detoxification Treatment.
- § 1214. Informed Consent.
- § 1215. Dental Care.
- § 1216. Pharmaceutical Management.
- § 1217. Psychotropic Medications.
- § 1219. Suicide Prevention Program.
- § 1220. First Aid Kit(s).
- § 1230. Food Handlers.
- ARTICLE 12. FOOD
- § 1240. Frequency of Serving.

- § 1241. Minimum Diet.
- § 1242. Menus.
- § 1243. Food Service Plan.
- § 1245. Kitchen Facilities, Sanitation, and Food Storage.
- § 1246. Food Serving and Supervision.
- § 1247. Disciplinary Isolation Diet.
- § 1248. Medical Diets.

#### ARTICLE 13. INMATE CLOTHING AND PERSONAL HYGIENE

- § 1260. Standard Institutional Clothing.
- § 1261. Special Clothing.
- § 1262. Clothing Exchange.
- § 1263. Clothing Supply.
- § 1264. Control of Vermin in Inmates' Personal Clothing.
- § 1265. Issue of Personal Care Items.
- § 1266. Showering.
- § 1267. Hair Care Services.

#### ARTICLE 14. BEDDING AND LINEN

- § 1270. Standard Bedding and Linen Issue.
- § 1271. Bedding and Linen Exchange.
- § 1272. Mattresses.

#### ARTICLE 15. FACILITY SAFETY AND SECURITY

§ 1280. Facility Sanitation, Safety, and Maintenance.

#### List of Title 24 Minimum Standards

#### Part 1, Chapter 13, Section 13-102

- (a) Definitions.
- (b) Exclusions.
- (c) Initial planning for a local detention facility.
- 1. Letter of intent.
- 2. Needs assessment study.
- 3. Operational program statement.
- 4. Type III and Type IV facilities in existing buildings.
- 5. Submittal of plans and specifications.
- 6. Design requirements.
- 7. Pilot projects.
- 8. Alternate means of compliance.

#### Part 2, Chapter 12, Section 1232

- 1231.1 DEFINITIONS.
- 1231.2 DESIGN CRITERIA FOR REQUIRED SPACES.
- 1231.2.1 Reception and booking.
- 1231.2.2 Temporary holding cell or room.

- 1231.2.3 Temporary staging cell or room.
- 1231.2.4 Sobering cell.
- 1231.2.5 Safety cell.
- 1231.2.6 Single-occupancy cells.
- 1231.2.7 Double-occupancy cells.
- 1231.2.8 Dormitories.
- 1231.2.9 Dayrooms.
- 1231.2.10 Exercise area.
- 1231.2.11 Correctional program/multipurpose space.
- 1231.2.12 Medical examination room.
- 1231.2.13 Pharmaceutical storage space.
- 1231.2.14 Medical care housing.
- 1231.2.16 Commissary.
- 1231.2.17 Dining facilities.
- 1231.2.18 Visiting space.
- 1231.2.19 Safety equipment storage.
- 1231.2.20 Janitors' closet.
- 1231.2.21 Storage rooms.
- 1231.2.22 Audio monitoring system.
- 1231.2.23 Laundry facilities.
- 1231.2.24 Emergency power.
- 1231.2.25 Confidential interview rooms.
- 1231.2.26 Attorney interview space.
- 1231.3 DESIGN CRITERIA FOR FURNISHINGS AND EQUIPMENT.
- 1231.3.1 Toilets/urinals
- 1231.3.2 Wash basins.
- 1231.3.3 Drinking fountains.
- 1231.3.4 Showers
- 1231.3.5 Beds
- 1231.3.6 Lighting.
- 1231.3.7 Windows.
- 1231.3.8 Cell padding.
- 1231.3.9 Mirrors.
- 1231.3.10 Seating.
- 1231.3.11 Table/seat.
- 1231.3.12 Weapons locker.