

PROPOSITION 64 GRANT

Data Collection and Evaluation

June 24, 2021

WHAT WE WILL DISCUSS

- Local Evaluation Plan (LEP)
- Local Evaluation Report (LER)
- Collection of Race and Ethnicity Data
- Optional LEP Webinar
- Evaluation Tips and Suggestions
- Quarterly Progress Reports (QPR)



WHY ARE EVALUATIONS IMPORTANT?

Why are evaluations important to you?



WHY ARE EVALUATIONS IMPORTANT?

Demonstrate the effectiveness of the project

- Provide accountability for the use of grant funds
- Add to the body of knowledge about the issue



WHY ARE QUALITY LEPS AND LERS IMPORTANT?

Communicate effectiveness of funded projects

- A good evaluation starts with a good plan
- Having an evaluation plan is a 'best practice'



ABOUT OUTSIDE EVALUATORS

• Benefits:

- Provide evaluation expertise
- Can guide local evaluation throughout project
- May improve evaluation objectivity
- Additional resource for planning and data analysis
- If hiring an evaluator is a viable option for you, we encourage you to do so at the earliest stage possible!



LOCAL EVALUATION PLAN

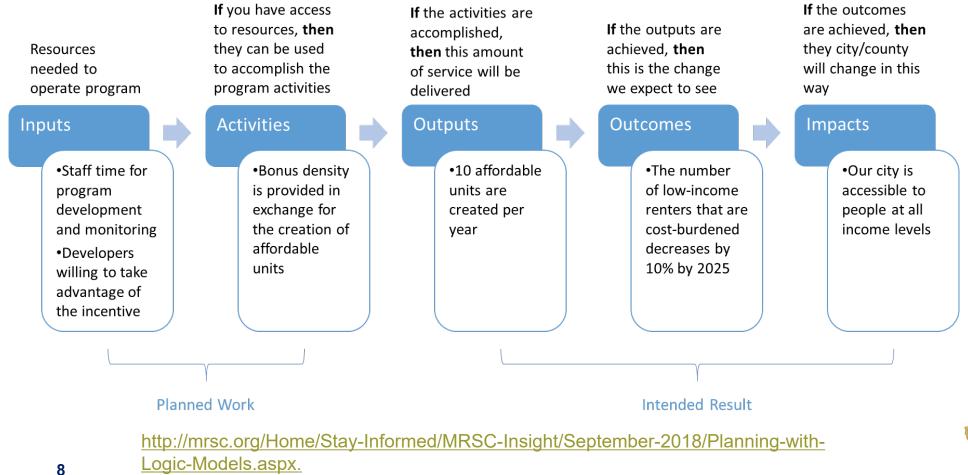
- Purpose: Ensure projects funded by the BSCC can be evaluated.
- Due by August 31st, 2021
- Minimum Requirements:
 - Cover Page
 - Project Background
 - Process Evaluation Method & Design
 - Outcome Evaluation Method & Design
 - Project Logic Model
 - Appendices (if applicable)



LOGIC MODEL

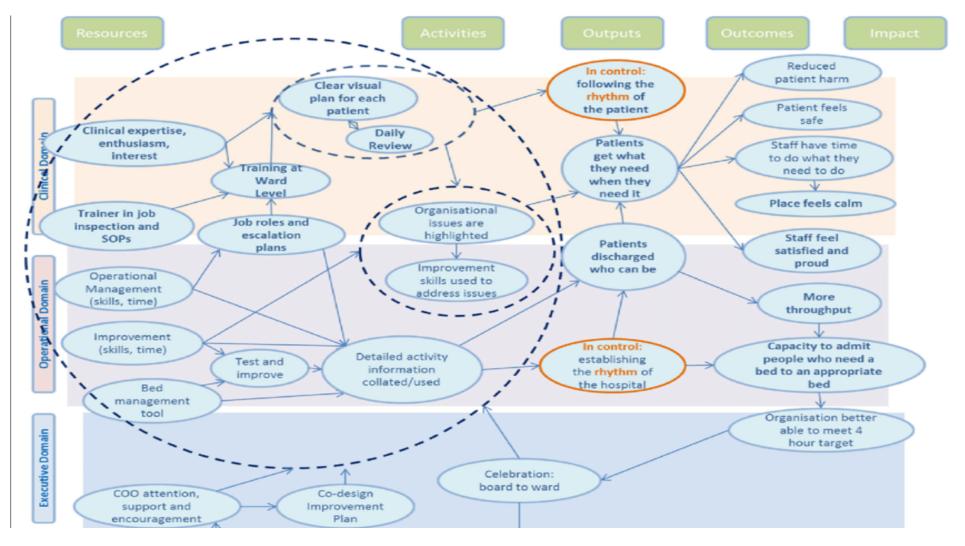
A visual representation of the project depicting the logical relationships between the inputs/resources, activities, outputs, and outcomes/impacts of a project.

EXAMPLE LOGIC MODEL





DOES NOT NEED TO BE TOO COMPLEX



https://bmcmedresmethodol.biomedcentral.com/articles/10.1186/s12874-019-0701-4



LOCAL EVALUATION REPORT

- Purpose: document results and overall impact.
- Based on the original Local Evaluation Plan.
- Due by October 31, 2024
- Minimum Requirements:
 - Cover Page
 - Executive Summary
 - Project Background
 - Process Evaluation Method & Design
 - Outcome Evaluation Method & Design

- Evaluation Results
- Discussion of Results
- Current Logic Model
- Grantee Highlight
- Appendices



COLLECTION OF ETHNIC ORIGIN, ETHNICITY, OR RACE DATA

• GC 8310.5 – Required

- Separate collection categories
- Asian Chinese, Japanese, Filipino, Korean, Vietnamese, Asian Indian, Laotian, Cambodian, and Other
- Pacific Islander Native Hawaiian, Guamanian, Samoan, and Other



COLLECTION OF ETHNIC ORIGIN, ETHNICITY, OR RACE DATA

• GC 8310.9

- Number or Percent of individuals who identify with each category:
 - Alone and not in combination with any other designation
 - Alone or in combination with other designations
 - Multiple designations
- Required starting January 1, 2022 you will be expected to report in this manner within the LER!



ETHNIC ORIGIN, ETHNICITY, OR RACE

-			
Ľа	rtic	ina	nt
I U	ւսշ	ipe	uπ

Instructions: N	/lark ALL	boxes that	apply. Y	'ou may	report more	e than one	race/ethnic	city
group.								

AMERICAN INDIAN OR ALASKAN NATIVE ASIAN – Provide details below.
Chinese Vietnamese Japanese Asian Indian Filipino Laotian Korean Cambodian
Other – Specify below (one letter per box).
BLACK OR AFRICAN AMERICAN HISPANIC, LATINO, OR SPANISH MIDDLE EASTERN OR NORTH AFRICAN NATIVE HAWAIIAN OR OTHER PACIFIC ISLANDER – Provide details below.
Native Hawaiian Samoan Guamanian Other – Specify below (one letter per box).
WHITE OTHER ETHNIC ORIGIN, ETHNICITY, OR RACE – Print below (one letter per box



OPTIONAL LEP WEBINAR

• Date: July 14th, 2021 at 1pm

• Watch for an email with more details soon!

 Will cover more in-depth information on what we're looking for in your LEPs and will go over more resources we have for you

• Will include a Q&A period



TIPS AND SUGGESTIONS (SEE HANDOUTS)

LEP Rubric

- Evaluator Roles and Responsibilities
- Data Collection Tips
- Evaluation Resources
 <u>http://www.bscc.ca.gov/s_evaluatio</u>

 <u>nresources/</u>





Local Evaluation Plan and Report

Questions?



Quarterly Progress Report





Development Process

QPR Documents

Technical Assistance



PURPOSE OF THE QUARTERLY PROGRESS REPORTS

- Provide regular detailed updates on project implementation and outcomes for monitoring purposes
- Provide cumulative outcomes of all projects
 - Results will generalize across projects
 - Rely on aggregate participant and outcome data



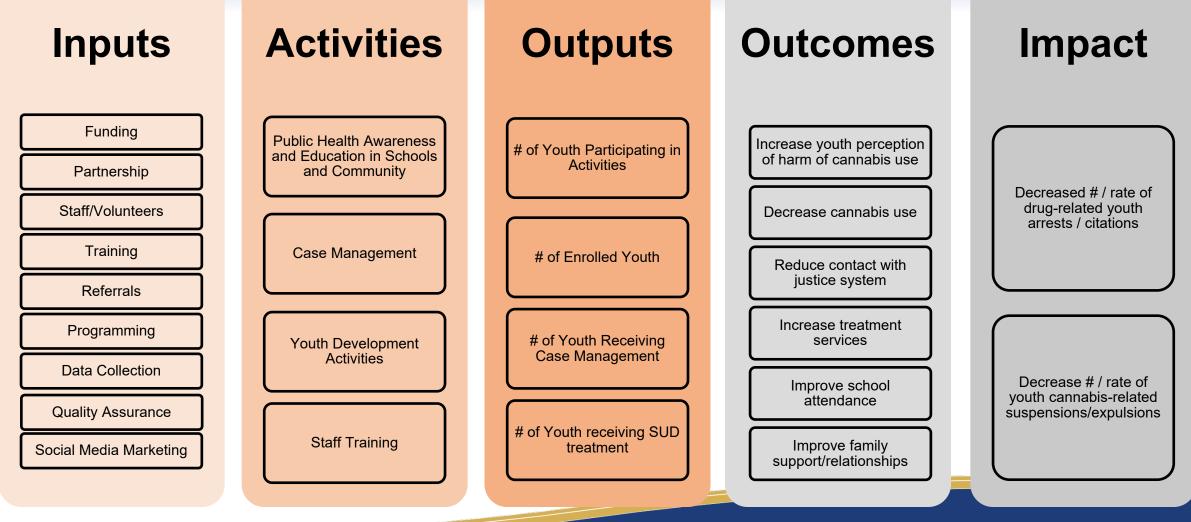
DEVELOPING THE QUARTERLY PROGRESS REPORT

- Reviewed proposals
- Identified commonalities and points of crossover
- Created two program-wide logic models
- Created the QPR Form
- Feedback



PROP 64 PROGRAM-WIDE LOGIC MODEL

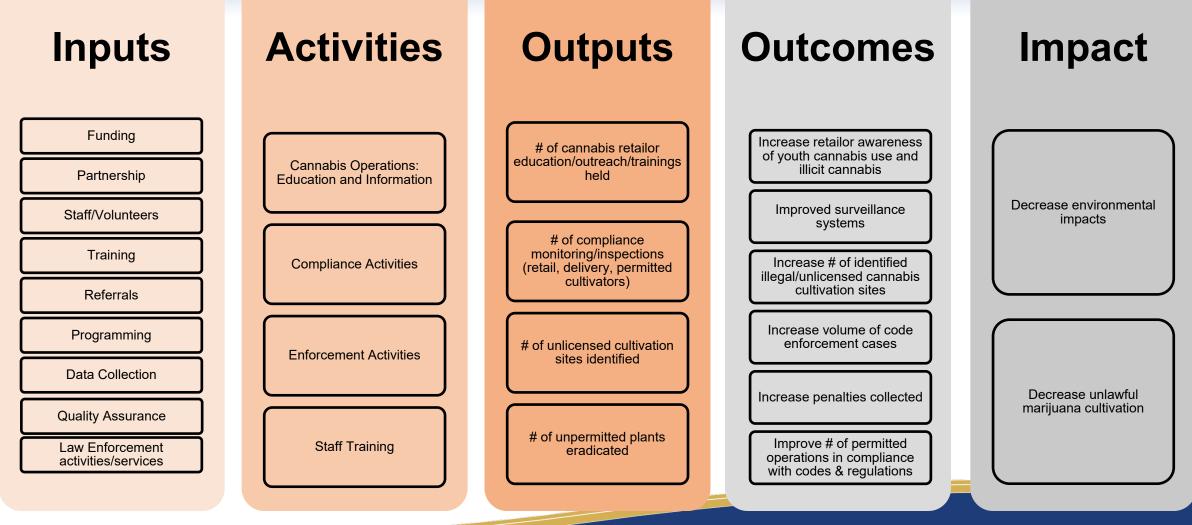
YOUTH CANNABIS USE: PREVENTION AND INTERVENTION





PROP 64 PROGRAM-WIDE LOGIC MODEL

CANNABIS COMPLIANCE AND ENFORCEMENT



BSCC

QUARTERLY PROGRESS REPORT

- Collects quarterly updates on grant spending and overall progress
- Collects quarterly evaluation data
 - Implementation of Inputs
 - Description of project activities
 - Outputs of project activities
 - Participant outcomes
- First QPR due: November 15th, 2021



Proposition 64 Grant | Quarterly Progress Report

Grantee Information

Grantee:	BSCC Grant Award Number:
Project Title:	Date:
Prepared by:	Phone:
Title:	Email:

Current Reporting Quarter QUARTERS 1 & 2: May 1 – September 30, 2021 Due: October 1, 2021

If yes, please describe the type of technical assistance needed:

SECTION 1: General Project Overview

Please provide an update on your efforts in administering your project during the reporting period.

1.1 Expenditure Status

Please report the status of your grant expenditure as of the end of the reporting quarter.

a. Proposition 64 Grant Award Amount	S	
b. Amount Invoiced-to-Date (Sum of Quarterly Invoices)	s	
c. Percent of Award Invoiced to Date (Amount above ÷ Award Amount)	0	%
d. In relation to the overall grant budget, are Proposition 64 Grant funds being expended as planned and on schedule?	□Yes □No	
If not, please explain why, and describe any corrective actions needed.		

1.2 A Project Inputs & Implementation

1

Please indicate the status of each of your project implementation activities below and provide a description of progress, accomplishments, and/or challenges your project has faced in the current reporting period. Please use the definitions below to respond to each category or mark "N/A" for any activity that does not apply to your project.

Not Started	Discolog	Implementation Stated	· · · · · · · · · · · · · · · · · · ·	N/A
fave not yet been able to ocus on project activity.	Planning Have started preparations and plans to begin implementing activity.	Implementation Started Your project has initiated implementing this component but may not be fully developed and/or needs refinement.	Complete/Established Project activity is fully in place/completed and supporting project goals.	Does not apply to your project in particular.
a. Partnerships. For project goals.	mal relationships betwe	een agencies, schools, ar	nd/or community organiz	ations to support
Not started	Planning	Implementation Started	Complete/ Established	N/A
Describe:				
o. Staffing, Mentors	and/or Volunteers.	Hiring/securing people for	or positions needed to co	mplete programming.
Not started	Planning	Implementation Started	Complete/ Established	N/A
Describe:				
c. Training. Training	provided to staff, law en	nforcement, community m	embers, etc. to support	project goals.
Not started	Planning	Implementation Started	Complete/ Established	N/A
Describe:				
d. Identification, Ou enrolling youth into pro		nt Process. Process for	identifying, conducting o	outreach, and
Not started	Planning	Implementation Started	Complete/ Established	N/A
Describe:				
		ention based on strategie ould be trauma-informed a		eve positive youth
Not started	Planning	Implementation Started	Complete/ Established	N/A
Describe:				
Compliance and lactivities.	Enforcement Activiti	ies. Implementing and co	onducting/delivering com	pliance or enforcement
Not started	Planning	Implementation Started	Complete/ Established	N/A
Describe:				
3. Data Collection/E measures.	Evaluation. Systemation	c and ongoing data collec	tion to measure particip	ation and evaluation
Not started	Planning	Implementation Started	Complete/ Established	N/A

N/A

h. Quality Assurant to the proposed model	ensure interventions are	being delivered as inte	nded, and with fidelity

Implementation Started Complete/ Established

Describe:

Not started

1.2.B Overall Project Challenges

Planning

Please describe any overall project challenges that occurred during the current reporting period with your Proposition 64 project. What steps were implemented to address those challenges? Describe:

1.2.C Overall Project Highlights

Please describe any overall project highlights and/or accomplishments that occurred during the current reporting period with your Proposition 64 project.

Describe:

1.2.D Impact of COVID-19 Pandemic

Please describe any effects COVID-19 and related public health directives (including social distancing, school closures, working from home, cancellation of social events, etc.) will have/have had on your ability to deliver your Proposition 64 project. What challenges will your project face and what steps will you implement to address those challenges?

Describe:

1.3 Goals & Objectives

Enter the stated grant goals and objectives identified in your grant agreement (these will be the same across your grant period). Please provide updates for each goal/objective listed related to the report period.

GOAL 1:

Objective 1a.

Objective 1b.

Objective 1c.

1. Describe progress towards the stated

goal and objectives during the reporting period.

2. Describe any challenges towards

the stated goal and objectives during the

reporting period.

3. If applicable, what steps were implemented to

address challenges?

GOAL 2:

Objective 2a.

Objective 2b.

Objective 2c.

- 1. Describe progress towards the stated
- goal and objectives
- during the reporting period.
- 2. Describe any

challenges towards the stated goal and

objectives during the reporting period.

3. If applicable, what steps were implemented to address challenges?

GOAL 3:

Objective 3a

Objective 3b.

Objective 3c.

1.4 Description of Project

In this section we ask you to classify your project's purpose area(s), describe risk/needs assessments used, identify project activities, tell us how you define when a participant has successfully completed your project and how you define when an enforcement and compliance activity and/or service has been successfully completed. Many projects will report this information once, though they will have the opportunity to update this information as necessary throughout the grant period.

a. Project Purpose Area	Project Purpose Area 1- Youth Development/Youth Prevention and
(Select all that apply)	Intervention
This is used to identify which Project	Project Purpose Area 2- Public Health
Purpose Area(s) the project is	Project Purpose Area 3- Public Safety
focusing on.	Project Purpose Area 4- Environmental Impacts

1.4.A Youth Cannabis Use: Prevention and Intervention

1. Risk /Needs Assessments	Do you formally assess the youth entering your project? Yes No		
Used	If yes, describe the assessment tool(s) used. If no, describe how youth		
Describe assessment(s) used for	needs are determined and/or your pl	acement process:	
identifying a youth's level of risk and/or			
their needs.			
2. Youth Development	Substance use awareness	Referral/linkages to community-based	
Activities & Case Management	education	support services	
Please select the activities that are	Academic support/tutoring	Referral/linkages to substance use	
elements of your project (check all that	Assessment of risk/needs	services	
apply).	Career counseling/job shadowing	Referral/linkages to mental health	
	Leadership/mentor training	services	
	Individual/group counseling	Referral/linkages to any other services	
	Individual/group mentoring	Behavior change plans	
	 Individual/family support services 	Other (describe):	
	Life skills training		
	Pro-Social activities/recreational		
	events		
	Skill building activities		
	U Workshops		
How do you define "success"	for youth in terms of these p	roject activities?	

B. How do you define "success" for youth in terms of these project activities? Describe the measurable milestone of success your project uses to determine when a youth has successfully completed services (e.g. counseling, substance use services, pro-social activities, mentoring, etc.). Note that you will use this definition for identifying those youth who are "successfully exiting" your project when you complete Section 4. This definition could be an amount of time in pro-social activities, a dosage of services received, improvement in an outcome measure, or other definition specific to your project. Describe below:

1. Describe progress	1.4 De
towards the stated	In thi
goal and objectives	
during the reporting	iden and
period.	com
2. Describe any	
	infor
challenges towards	
the stated goal and	a. Pr
objectives during the	(Se
reporting period.	Thi
3. If applicable, what	Pu
steps were	foc
implemented to	
address challenges?	
GOAL 4:	
Objective 4a.	1. Ris Used
Objective 4b.	Descri
Objective 4c.	identif
1. Describe progress	their n
towards the stated	
goal and objectives	
during the reporting	
period.	2. Ye
2. Describe any	Activ
challenges towards	Pleas
the stated goal and	eleme
objectives during the	apply
reporting period.	
3. If applicable, what	
steps were	
implemented to	
address challenges?	
GOAL 5:	
Objective 5a.	
Objective 5b.	
	3. Ho
Objective 5c.	
 Describe progress 	
 Describe progress towards the stated 	cor
 Describe progress towards the stated goal and objectives 	cor will
 Describe progress towards the stated goal and objectives during the reporting 	cor will Se
 Describe progress towards the stated goal and objectives during the reporting period. 	cor will Se
Describe progress towards the stated goal and objectives during the reporting period. Describe any	cor vill Se
 Describe progress towards the stated goal and objectives during the reporting period. Describe any challenges towards 	cor vill Se
 Describe progress towards the stated goal and objectives during the reporting period. Describe any challenges towards the stated goal and 	cor vill Se
 Describe progress towards the stated goal and objectives during the reporting period. Describe any challenges towards the stated goal and objectives during the 	cor v/il Se
 Describe progress towards the stated goal and objectives during the reporting period. Describe any challenges towards the stated goal and objectives during the reporting period. 	cor vill Se
 Describe progress towards the stated goal and objectives during the reporting period. Describe any challenges towards the stated goal and objectives during the reporting period. 	cor vill Se
 Describe progress towards the stated goal and objectives during the reporting period. Describe any challenges towards the stated goal and objectives during the reporting period. If applicable, what steps were 	cor will Se
goal and objectives during the reporting period. 2. Describe any challenges towards the stated goal and objectives during the reporting period. 3. If applicable, what	Des con will Sec imp

1.4.B Cannabis Compliance and Enforcement

1. Compliance & Enforcement Activities	 Law Enforcement investigations Aerial/satellite surveillance of land 	Testing illegal cannabis products Environmental assessments
Please select the activities that are	Identification of illegal cultivation areas	Land remediation
elements of your project (check all that apply).	Cultivation eradication	Other (describe):
	operations Cannabis retailer education/outreach/ training	

2. How do you define "success" for the activities completed?

Describe the measurable milestone of success your project uses to determine when a cannabis compliance and enforcement activity has been successfully completed (e.g. compliance monitoring/code enforcement, investigations, environmental impact assessments, etc.). Note that you will use this definition for identifying those activities which are "successfully completed" when you complete Section 6 This definition could be an amount of activities completed, a dosage of activities delivered (e.g. retailer education, retailer training, etc.), improvement in an outcome measure, or other definition specific to your project. Describe below:

SECTION 2: Public Health Awareness and Education in Schools and Community

 Report project activities during the current reporting period to increase public health awareness and education among school children, young adults, school district staff, teachers, parents, and members of the community, if applicable.

	Total for this Quarter:
a) Total # of school educational event(s)	
1. # of students who attended the above event(s)	
2. # of teachers who attended the above event(s)	
 # of other school district staff who attended the above event(s) 	
b) Total # of community educational event(s)	
 # of youth potentially reached during the above event(s) 	
# of adults potentially reached during the above event(s)	
3. # of community surveys responses received	
 c) Total # of social media campaign educational activities 	
 # of youth potentially reached during the above campaign 	
# of adults potentially reached during the above campaign	
 # of social media materials (handouts/pamphlets, commercials, websites, etc.) created 	
# of social media "hits" captured	

2. How do you define "success" for public health awareness, education in schools and communities, in terms of these project activities? Describe the measurable milestone of success your project uses to determine when public health awareness, education in schools and communities have been successfully completed (e.g. social media campaigns, community events, school education events, community surveys, etc.). Describe below:

SECTION 3: Overall Project Outreach Totals

Report the total number of overall project outreach activities that your project has completed during the current reporting period.

	Total this Quarter
a. Total # of overall project outreach activities	
b. Total # of hours spent on overall project activities	

Please describe steps taken to provide outreach to the community to promote the project and identify referrals (information/resources provided to potential partners, materials shared with public, meetings/community forums held, visits to schools, etc.). Describe below:

SECTION 4: Youth Enrollment Quarterly Totals

Report the total number of youth entering and participating in your project during the current reporting period.

4.1 Youth Referrals Enrollments

Record the number of youth entering the project *during the current reporting period*. Each line should represent an unduplicated count of individuals. Line 1 should include all individual youth referred to the project. This should only count each individual one time, even if they were referred multiple times this quarter or during a previous quarter. Line b. should show the number of youth enrolling in the project for the FIRST TIME. Any reenrollments will be counted on lines c. and d. as needed.

	Total Youth this Quarter
a. Total Youth Referred to Project	
b. Total Youth Enrolling for the FIRST TIME	
c. Total Youth Enrolling for the SECOND TIME	
 d. Total Youth Enrolling for the THIRD TIME OR MORE 	

4.2 Youth Enrollments

In this section, report data for youth entering your project for the First Time, Second Time, and Third or More Times. If a youth has exited the project for any reason and returned, they are considered a "re-entry". All data for youth re-entering the project will be recorded in the SECOND TIME Enrollments column or the THIRD OR MORE Enrollments Column below, as appropriate.

a. Point of Entry

Report information for individuals enrolling in the program *during the current reporting period*. For each enrollment cohort (first time, second time, and third or more), these totals should represent an unduplicated count for each line, though youth may be counted multiple times in different rows.

Entry into Services this Quarter	FIRST TIME Enrollments	SECOND TIME Enrollments	THIRD OR MORE Enrollments
1. Source of Referrals (into your service	s):	•	
a. Probation			-
b. Court			
c. Community Organization			
d. School/Truancy			
e. Police/Law Enforcement			
f. Service Referral			
g. Self or Family Referral			
h. Outreach			
į, Other			
2. Point of Youth Diversion:			
 a. No contact with law enforcement 			
 b. Informal contact with law enforcement 			
c. Pre-adjudication			
d. Post-adjudication			
e. Unknown			
Point of Youth Diversion TOTAL	0	0	0
3. Youth Participation Status:			
a. Mandated			
b. Voluntary			
c. Unknown			
Youth Participation Status TOTAL	0	0	0

b. Demographics of Participants at Enrollment

Record the demographics of youth entering the project *during the current reporting period.* The total number of FIRST TIME, SECOND TIME, and THIRD OR MORE Enrollments in each of the demographic tables below should equal the totals provided in the box in section 4.1 (lines b, c, and d) above.

1. Age Groups	FIRST TIME Enrollments	SECOND TIME Enrollments	THIRD OR MORE Enrollments
 a. 12 years or younger 			
b. 13-17 years			
c. 18-20 years			
d. Unknown			
TOTAL	0	0	0

2. Gender Identity	FIRST TIME Enrollments	SECOND TIME Enrollments	THIRD OR MORE Enrollments
a. Female			
b. Male			
c. Non-binary/3rd Gender			
d. Prefer to Self-Define			
e. Prefer Not to State			
f. Other			
g. Unknown			
TOTAL	0	0	0

3. Race/Ethnicity	FIRST TIME Enrollments	SECOND TIME Enrollments	THIRD OR MORE Enrollments
a. American Indian/Alaska Native			
b. Asian (Total)	0	0	0
Chinese			
Japanese			
Filipino			
Korean			
Vietnamese			
Asian Indian			
Laotian			
Cambodian			
Other			
c. Black or African American			
d. Hispanic, Latino, or Spanish			
e. Middle Eastern/North African			
f. Native Hawaiian/Pacific Islander (Total)	0	0	0
Native Hawaiian			
Guamanian			
Samoan			
Other			
g. White			
 h. Other identified ethnic origin, ethnicity, or race 			
į, Decline to state			
Multi-ethnic origin, ethnicity, or race that <i>includes</i> American Indian/Alaska Native			
k. Multi-ethnic origin, ethnicity, or race that does not include American Indian/Alaska Native			
I. Unknown			
TOTAL	0	0	0

4. Education Status	FIRST TIME Enrollments	SECOND TIME Enrollments	THIRD OR MORE Enrollments
a. Enrolled in school (Total)	0	0	0
Elementary school			
Middle school/Junior high			
High School			
Other school/training			
b. Not enrolled in school (Total)	0	0	0
High school diploma or GED			
Did not graduate			
Other (describe)			
c. Unknown/Did not collect			
TOTAL	0	0	0

5. Employment	FIRST TIME Enrollments	SECOND TIME Enrollments	THIRD OR MORE Enrollments
 a. Student – not looking for employment 			
 Employed – not looking for employment 			
 c. Employed – looking for addition/other employment 			
 Not employed – looking for employment 			
 e. Other (not employed or a student, but not looking for employment due to disability, treatment, etc.) 			
f. Unknown/Did not collect			
TOTAL	0	0	0

6. Risk Status		FIRST TIME Enrollments	SECOND TIME Enrollments	THIRD OR MORE Enrollments
a. Low				
b. Moderate				
c. High				
d. Unknown/Did not collect				
	TOTAL	0	0	0

c. Youth Participating in Development Activities and Case Management Record the total number of youth enrolled in your project who are participating in each activity during the current reporting period. The same youth may be reported across multiple activities and quarters.

	FIRST TIME Enrollments	SECOND TIME Enrollments	THIRD OR MORE Enrollments
1. Ongoing assessment of risk/needs			
Behavior change plans			
Referral/linkage to community- based support services			
 Referral/linkage to substance use services 			
 Referral/linkage to mental health services 			
Referral/linkage to any other services			
 Substance use awareness education 			
Academic support/tutoring			
 Career counseling/job shadowing 			
10. Leadership/mentor training			
11. Individual/group counseling			
12. Individual/group mentoring			
 Individual/family support services 			
14. Life skills training			
15. Pro-Social activities/ Recreational events			
Skill building activities			
17. Workshops			
18. Other (describe):			

SECTION 5: Youth Exited Quarterly Totals

5.1 Youth Exited During Quarter

Report the total number of youth who participated in development activities and case management who exited your project during the current reporting period.

a. Total Youth Exited During Quarter

Record the number of youth exiting during the current reporting period based on the number of times they entered your project.

1. From First Entry	
2. From Second Entry	
3. From Third or More Entries	

b. Reasons for Youth Exit

Record the number of youth who exited your project *during the current reporting period*. The values in each column should be a non-duplicated count, so the TOTAL lines should match the values on Lines 1., 2., and 3. (respectively) in the box in Section 5.1 above.

Reasons for youth exit	FIRST TIME Enrollments	SECOND TIME Enrollments	THIRD OR MORE Enrollments
1. Successful Completion			
2. Dropped Out/Lost Contact			
3. Non-Compliant (asked to leave)			
4. Arrest/Incarceration			
5. Services not appropriate for youth			
6. Other			
7. Did not collect			
TOTAL	0	0	0

c. Successful Exits

Record the demographics of youth who are exiting the project as a successful completion during the current reporting period based on their enrollment category (FIRST TIME, SECOND TIME, or THIRD OR MORE). The TOTAL number of youth successfully exiting this quarter for each enrollment category in the demographic tables below should equal the corresponding cell in first row of section 5.1.b.1 above, labelled "Successful Completion".

1. Age Groups (at ENTRY)	FIRST TIME Enrollments Exiting this Quarter	SECOND TIME Enrollments Exiting this Quarter	THIRD OR MORE Enrollments Exiting this Quarter
a. 12 years or younger			
b. 13-17 years			
c. 18-20 years			
d. Unknown			
TOTAL	0	0	0

2. Gender Identity (at ENTRY)	FIRST TIME Enrollments Exiting this Quarter	SECOND TIME Enrollments Exiting this Quarter	THIRD OR MORE Enrollments Exiting this Quarter
a. Female			
b. Male			
c. Non-binary/3rd Gender			
d. Prefer to Self-Define			
e. Prefer Not to State			
f. Other			
g. Unknown			
TOTAL	0	0	0

3. Race/Ethnicity (at ENTRY)	FIRST TIME Enrollments Exiting this Quarter	SECOND TIME Enrollments Exiting this Quarter	THIRD OR MORE Enrollments Exiting this Quarter
a. American Indian/Alaska Native			
b. Asian (Total)	0	0	0
Chinese			
Japanese			
Filipino			
Korean			
Vietnamese			
Asian Indian			
Laotian			
Cambodian			
Other			
c. Black or African American			
d. Hispanic, Latino, or Spanish			
e. Middle Eastern/North African			
 f. Native Hawaiian/Pacific Islander (Total) 	0	0	0
Native Hawaiian			
Guamanian			
Samoan			
Other			
g. White			
 Other identified ethnic origin, ethnicity, or race 			
į, Decline to state			
 Multi-ethnic origin, ethnicity or race that <i>includes</i> American Indian/Alaska Native 			
 Multi-ethnic origin, <u>ethnicity</u> or race that does not include American Indian/Alaska Native 			
I. Unknown			
TOTAL	0	0	0

4. Education Status (at ENTRY)	FIRST TIME Enrollments Exiting this Quarter	SECOND TIME Enrollments Exiting this Quarter	THIRD OR MORE Enrollments Exiting this Quarter
 a. Enrolled in school (Total) 	0	0	0
Elementary school			
Middle school/Junior high			
High School			
Other school/training			
b. Not enrolled in school (Total)	0	0	0
High school diploma or GED			
Did not graduate			
Other (describe)			
c. Unknown/Did not collect			
TOTAL	0	0	0

30

5. Employment (at ENTRY)	FIRST TIME Enrollments Exiting this Quarter	SECOND TIME Enrollments Exiting this Quarter	THIRD OR MORE Enrollments Exiting this Quarter
 a. Student – not looking for 			
employment			
b. Employed – not looking for			
employment			
c. Employed – looking for additional/			
other employment			
 d. Not employed – looking for 			
employment			
e. Other (not employed or a student,			
but not looking for employment due to disability, treatment, etc.)			
f. Unknown/Did not collect			
TOTAL	0	0	0

6. Risk Status (at ENTRY)	FIRST TIME Enrollments Exiting this Quarter	SECOND TIME Enrollments Exiting this Quarter	THIRD OR MORE Enrollments Exiting this Quarter
a. Low			
b. Moderate			
c. High			
 d. Unknown/Did not collect 			
TOTAL	0	0	0

d. Youth Outcomes

Of the total number of youths who successfully exited *during this reporting period* (line labelled "Successful Completion" in section 5.1.b.1 above), enter the total number of youth who demonstrated the positive outcomes listed below as applicable for your project plan/goal(s) for those youth. Note that individual youth should only be reported once per cell (except for youth who enrolled in the project more than three times), during the entire grant. This allows for tracking the total number of youth with positive outcomes. Youth may be reported in multiple outcomes (e.g., a youth may have improved academic performance, school attendance, cultural identity and no contact with the justice system) and in multiple enrollment categories (FIRST TIME, SECOND TIME, or THIRD TIME OR MORE). The value in each cell should not exceed the value entered for the corresponding enrollment category of line 1 in box 5.1.b.1 above.

Outcomes	FIRST TIME Enrollments Exiting this Quarter	SECOND TIME Enrollments Exiting this Quarter	THIRD OR MORE Enrollments Exiting this Quarter
 # of youth with reduced assessed risk status 			
# of youth with reduced quantity or frequency of substance use			
 # of youth with increased perception of harm of cannabis use 			
 # of youth with increased protective factors/resiliency skills 			

Outcomes (cont.)

Outcomes	FIRST TIME Enrollments Exiting this Quarter	SECOND TIME Enrollments Exiting this Quarter	THIRD OR MORE Enrollments Exiting this Quarter
# of youth with increased pro- social behaviors			
 # of parents/caregivers with increased knowledge of negative impact of youth cannabis use 			
# of youth with improved family or caretaker support/relationships			
# of youth who improved school attendance			
# of participants who improved academic performance			
 # of youth with decreased incidents of anti-social behavior 			
 # of youth with improved mental health status 			
 # of youth without contact with the justice system 			
 # of youth with improved school behavior (e.g. fewer disciplinary incidents) 			
 # of youth diverted from drug- related disciplinary incidents 			
 # of youth with improved employment status 			
 # of youth no longer working at cultivation sites 			
17. # of youth no longer on probation			
18. Other:			

SECTION 6: Cannabis Compliance and Enforcement Activity Completion Quarterly Totals

6.1.A Activities Initiated

Record the number of activities initiated for the project *during the current reporting period*. Each line should represent an unduplicated count of an activity.

	Total for this Quarter:
a) Cannabis Operations: Education and Information	
1. # of retailers who were contacted	
b) Compliance / Code Enforcement Activities	
 # of inspections completed 	
2. # of code enforcement actions/violations found	
# of permits applied for	

6.1.A Activities Initiated (cont.)

	Total for this Quarter:
c) Enforcement Activities	
 # of aerial/satellite surveillance inspections initiated 	
# of illegal cultivation areas identified	
# of unlicensed cannabis growth investigations initiated	
# of unpermitted plants identified	
# of environmental inspections initiated	
# of environmental tests done	
# of environmental crimes found	
# of reclamation plans developed	
 # of other law enforcement investigations initiated (trafficking organizations, illegal products) 	
10. # of complaints responded to	

6.1B Activity Outcomes

The values reported in each cell below are the outcomes of the activities reported in 6.1.A. Of the total number of activities that were successfully completed *during this reporting period* (line labelled "Successful Completion" in section 1.4.B.2 above), enter the total number of activities that demonstrated the positive outcomes listed below as applicable for your project plan/goal(s). This allows for tracking the total number of activities with positive outcomes.

Outcomes	Total for this Quarter:
a) Total # of Cannabis Operations-related Educational, Informational or Outreach Events	
 # of retailers who were trained 	
# of retailers with increased knowledge of cannabis code and regulation	
# of retailers with increased awareness of youth cannabis used and illicit cannabis	
 b) Total # of Compliance/Code Enforcement Activities 	
1. # of code enforcement actions/violations resolved	
# of permits issued	
\$ amount of penalties collected	
\$ amount of cannabis taxes collected	
c) Total # of Enforcement Activities	
 # of unpermitted plants eradicated 	
2. # of environmental inspections completed	
# of reclamation plans completed	
4. # of eliminated sedimental impacts	
# of unlicensed cannabis growth investigations completed	
# of illegal products seized	
# of products tested	
# of complaints resolved	

Activities Outcomes (cont.)

Total for this Quarter:

SECTION 7: Additional Narrative

Please provide any additional narrative necessary to detail your project during current reporting period. If providing additional details in report, to a section within this report, please cite relevant section numbers. Any additional data that is project specific, which may help inform project progress, may be included here. Describe below:

TECHNICAL ASSISTANCE

 Email questions, concerns and/or edits by July 5th, 2021 to: Prop64_Grant2@bscc.ca.gov

- QPR Webinar August 5th, 2021 at 1pm
 - Watch for an email with RSVP info!





Quarterly Progress Report Questions