

CONTRA COSTA COUNTY OFFICE OF THE SHERIFF DAVID O. LIVINGSTON SHERIFF - CORONER

February 19, 2019

Ms. Tonya Parker-Mashburn
Field Representative – County Facilities Construction (CFC) Division
Board of State and Community Corrections
2590 Venture Oaks Way, Suite 200
Sacramento, CA 95833

Re: SB 844 Scope Change Request

Dear Ms. Parker-Mashburn:

The County of Contra Costa is most grateful for the Board's favorable consideration of our Senate Bill 844 application, which would allow the County to replace beds from a deteriorating, antiquated facility that is essentially devoid of programing and treatment space. We appreciate the excellent coordination and feedback you have extended to us as we have completed the programming phase and developed a solid design concept, meeting the project scope envisioned in our funding application.

During the SB 844 application phase we envisioned a state-of-the-art West County Reentry, Treatment, and Housing Facility (WRTH). Once we received the conditional award, we immediately performed an operational and functional program study based upon our vision and needs assessment. During that process, it became apparent that several features would greatly improve the therapeutic and programmatic environment, as well as the safe operation and longevity of the facility.

The application's conceptual design did not foresee a jail cell rear utility chase. The addition of a rear utility chase for our project allows for an abundance of natural light to enter each cell through fully glazed cell fronts. This 5,000 sq. ft. feature not only improves the therapeutic environment from a psychological perspective, it also increases the safety and security of the housing units. Additionally, the rear utility chase is designed and engineered to protect and extend the life of the facility. It allows personnel to have access to the plumbing, electrical, and mechanical systems without having to disrupt the jail population's daily routines, to include inmate programming and treatment. This is an extremely vital feature to incorporate into the design, especially within the Behavioral Health Housing Pod, which consists of the Intensive Services Unit (ISU) and Special Services Unit (SSU).

SB 844 Scope Change Request February 19, 2019 Page 2 of 3

The implementation of the rear utility chase not only offers the enhancements listed above, it also allows for a major improvement to the housing unit design. The outdoor recreation yards were able to be reconfigured and positioned in a strategic location to maximize exposure to daylight. The effectiveness of this design enhancement was confirmed through the completion of a shadow study and solar wind analysis.

To complement the rear utility chase, a significant amount of security glazing was added throughout the housing units and in the program areas. Dual purpose medical and psychological exam rooms were added within the Standard Housing Units and the Intensive Services Unit. Additionally, the Medical and Psychiatric Services Clinic was expanded to include the addition of a dental and optometry suite. The day rooms were also enlarged, allowing for flexible multiuse purposes.

Once we priced the enhanced project we found that these extremely important features cost more than our budget provided for. Even though the County's cash match is already double the required amount, it became obvious the County would have to choose between these important enhancements and the total bed count conceived prior to the operational and functional program study.

After the operational program's revelation, the County believes the therapeutic and functional enhancements are the greater priority. The least impactful way to align the budget and retain the added enhancements is to reduce the number of Standard Housing Unit beds, rather than make reductions to the Behavioral Health Housing Pod and program space. The reduction of two 64-bed Standard Housing Units, a proportional reduction of some classroom space, and a reduction of vocational space would save the construction cost needed to include the enhancements.

The original scope was to construct 416 replacement beds and decommission 420 beds at the Martinez Detention Facility (MDF). To accomplish this, two 91 bed housing units would close at the MDF (-182 beds). The remaining 238 double occupancy cells at the MDF would be converted to single cell use as originally designed (-238 beds) resulting in a net reduction of 4 beds (420-416).

The proposed scope change constructs 288 replacement beds and decommissions 288 beds at the MDF. The construction of 128 fewer beds will still allow for the complete closure of two 91 bed housing units at the MDF (-182 beds). Of the remaining 238 double occupancy cells, 106 cells will be converted to single cell use (-106 beds) and 132 people will remain in double occupancy housing at the MDF. The net reduction of beds in the proposed scope change is zero (288-288). All in-person non-contact visitation booths will be incorporated within the housing units. The total square footage of the project will be reduced by 12,477 sq. ft. (118,907 sq. ft. to 106,430 sq. ft.).

When we advertise the request for proposals (RFP) to design and construct the WRTH, the County plans to include two 64 bed Standard Housing Units as additive alternates. The RFP will ask design-build entities (DBEs) to propose, for a stipulated sum, a scope of work that includes

SB 844 Scope Change Request February 19, 2019 Page 3 of 3

the scope approved by the BSCC plus one or both of the Standard Housing Units. In the event one or both housing units are retained, it will require a scope change request approved by the BSCC and the State Public Works Board (SPWB).

In summary, the need for the added facility enhancements are far more beneficial to the total population of our jail system and outweigh the facility's need for Standard Housing Unit beds. In fact, the average daily population of the MDF is currently more than 100 people fewer than it was in 2017. This noticeable population drop is largely attributed to the robust use of our Custody Alternative Program and recent improvements made to our jail classification system.

The programmatic elements which include reentry, vocational and behavioral health treatment have been significantly enhanced by the added design features. This project's scope change will still allow the County to mitigate its urgent need for modern and safe housing, deliver a robust array of programs and behavioral health treatment, reduce overcrowding at the MDF, and convert an existing building at the WCDF into a dedicated Women's Psychiatric Services Unit. The County of Contra Costa is completely confident the scope of this project is directly aligned with each goal of the original proposal and overall intent of Senate Bill 844.

The County appreciates your assistance in facilitating approval of the project scope change. County staff will attend the BSCC Board meeting when this matter is considered. If there is any additional information you require or if you have questions, please contact our Project Manager, Captain Tom Chalk at (510) 262-4334 or tchal@so.cccounty.us.

Sincerely,

DAVID O. LIVINGSTON

Sheriff - Coroner

DOL:sl

Attachments:

Exhibit A: Scope Comparison Table Exhibit B: First Floor Colored Map Exhibit C: All Floors Colored Map Exhibit D: Original Scope Colored Map

Contra Costa County, Office of the Sheriff SB 844 Project

West County Reentry, Treatment, and Housing Facility (WRTH)

Scope Comparison Table

Updated: 02/12/19

Scope Item	SB 844	Summary of	Proposed
	Application	Changes	Scope
COST PER SQUARE FOOT	\$533 sf	+ \$343 sf	\$876 sf
TOTAL SQUARE FOOTAGE OF NEW CONSTRUCTION	118,907 sf	- 12,477 sf	106,430 sf
HOUSING			
<u>Total</u> Number of Housing Units	7 Units	- 2 Units	5 Units
 Standard Housing Unit (SHU) 	(5 SHUs, 1 SSU,	(2 SHUs)	(3 SHUs, 1 SSU,
 Special Services Unit (SSU) 	1 ISU)	Add Alternates	1 ISU)
 Intensive Services Unit (ISU) 		2 SHUs	
<u>Total</u> Beds (all high-security)	416 Beds	- 128 Beds	288 Beds
Standard Housing Units (SHUs) – Number of Beds	64 x 5 = 320	- 64 x 2 = - 128	64 x 3 = 192
(Labeled #3, #4, #5 on Exhibits B and C)		Add Alternates	
NOTE: SHU #6 is Add Alternate 1, SHU #7 is Add Alternate 2		64 x 2 = 128	
Special Services Unit (SSU) – Number of Beds	64 x 1 = 64	No Change	64 x 1 = 64
(Labeled #2 on Exhibits B and C)	04 X I = 04	No change	04 / 1 - 04
Intensive Services Unit (ISU) – Number of Beds	32 x 1 = 32	No Change	32 x 1 = 32
(Labeled #1 on Exhibits B and C)			
Combined Program, Classroom, and Treatment	1,750 sf	- 405 sf	1,345 sf
Space Located Within Each Housing Unit			
<u>Total</u> Combined Program, Classroom, and Treatment	20,127 sf total	- 2,377 sf	17,750 sf total
Space Located Outside the Housing Units			
Housing Unit Rear Utility Chase Corridor (Chase	Zero	+ 5 Corridors	5 Corridors
System)		(1,000 sf each –	(+5,000 sf total)
		3 SHU, 1 SSU,	
		1 ISU)	
STANDARD HOUSING UNIT (SHU)			
Program and Treatment Space and Sub-Areas Located Within Each Housing Unit			
Adult Education Classroom	1 (20 parcan)	No Chango	1 (20 parcan)
	1 (20-person) 1 (20-person)	No Change No Change	1 (20-person) 1 (20-person)
Standard Program/Group-meeting Room Small-Group Program Room	1 (10-person)	- 1 Room	Cut
Independent-Study Rooms	8 (4-Person)	- 8 Rooms	Cut
Medical/Psychiatric Exam Room	Zero	+ 1 Room	1 Room
Video Visitation Carrels	6 Carrels	No Change	6 Carrels
In-Person Non-Contact Public Visiting Booths	3 Booths	No Change	3 Booths
Professional Contact/Interview Booths	1 Booth	+ 1 Booth	1 Booths
Totessional contact/micrylew bootis	(4-person)	(4-person)	(4-person)
	shared by two	no longer shared	(1 person)
	units	by two units	

Exhibit A Page 1

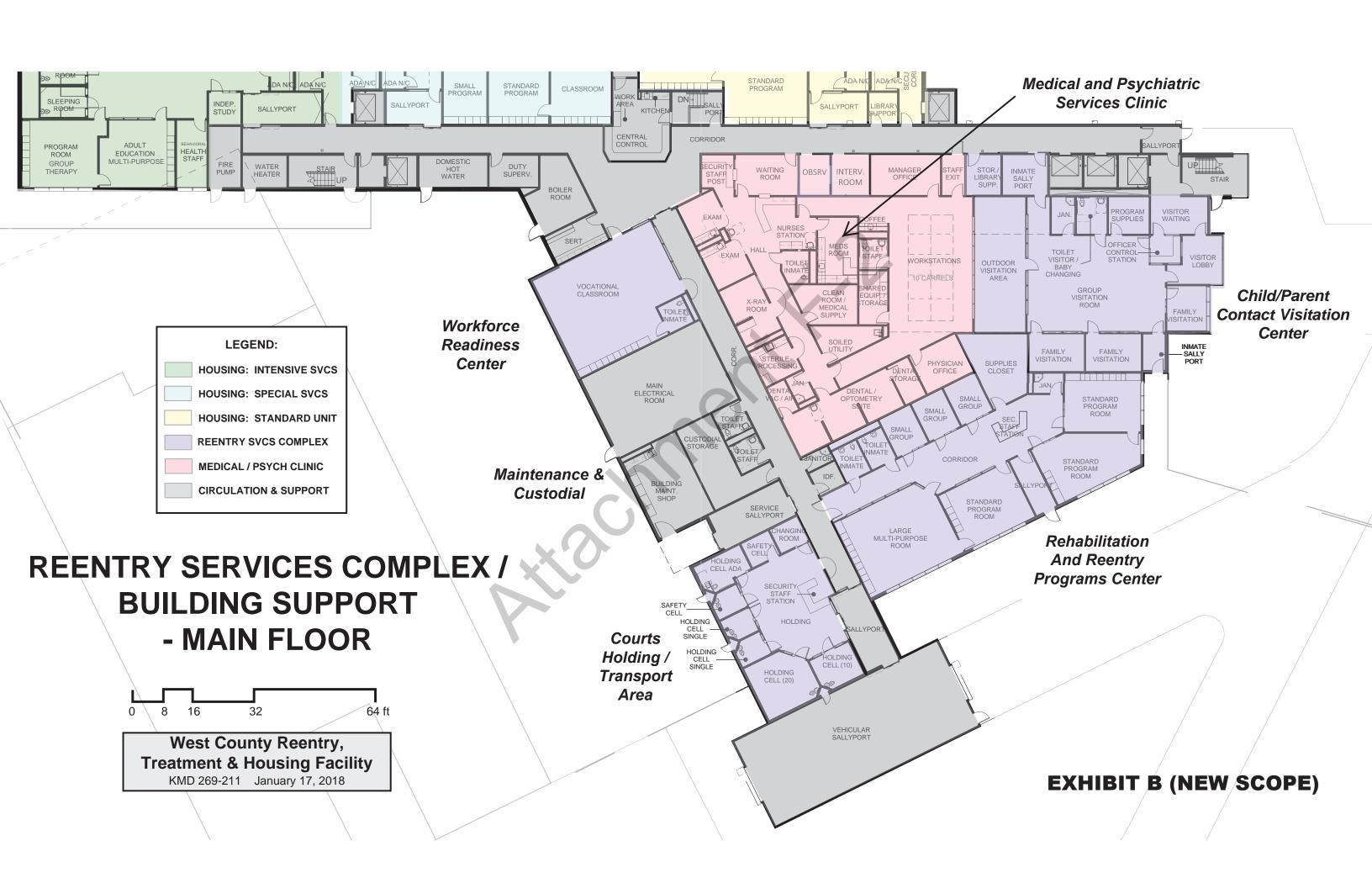
Scope Item	SB 844	Summary of	Proposed
	Application	Changes	Scope
SPECIAL SERVICES UNIT (SSU)		J	•
Program and Treatment Space and Sub-Areas			
Located Within the Housing Unit			
Adult Education Classroom	1 (20-person)	No Change	1 (20-person)
Standard Program Room	1 (20-person)	No Change	1 (20-person)
Small Group Program Room	1 (10-person)	No Change	1 (10-person)
Medical/Psychiatric Exam Room	Zero	+ 1 Room	1 Room
Observation Room	Zero	+ 1 Room	1 Room
Video Visitation Carrels	6 Carrels	No Change	6 Carrels
In-Person Non-Contact Public Visiting Booths	3 Booths	No Change	3 Booths
Professional Contact/Interview Booths	2 Booths	No Change	2 Booths
NOTE: *SSU and ISU share the same 3 booths	(4-person)		(4-person)
in the secure corridor)	shared by two		shared by two
	units		units
INTENSIVE SERVICES UNIT (ISU)			
Program and Treatment Space and Sub-Areas			
Located Within the Housing Unit			
Adult Education/Multi-Purpose Classroom	1 (16-person)	No Change	1 (16-person)
Program Room/Group Therapy Room	1 (8-person)	+ 8-person	1 (16-person)
		capacity	
Small-Group Room	1 (8-person)	- 1 Room	Cut
Independent Study Rooms	2 (4-person)	- 1 Room	1 (4-person)
Behavioral Health Staff Office	1 Office	No Change	1 Office
Medical/Psychiatric Exam Room	1 Room	No Change	1 Room
Video Visitation Carrels	6 Carrels	No Change	6 Carrels
In-Person Non-Contact Public Visiting Booths	3 Booths	No Change	3 Booths
Professional Contact/Interview Booths	1 Booth	No Change	1 Booth
NOTE: *ISU and SSU share the same 3 booths	(4-person)		(4-person)
in the secure corridor)	shared by two		shared by two
	units		units
Safety Cell (not rated)	2 Cells	- 2 Cells	Cut
Restraint Room (not rated)	Zero	+ 1 Room	1 Room
REENTRY SERVICES COMPLEX (RSC)			
Program Space and Sub-Areas Located Within the			
Complex			
Workforce Readiness Center (Vocational	3,570 sf	- 2,530 sf	1,040 sf
Training)	(3 Vocational	(-2 Vocational	(1 Vocational
	Classrooms)	Classrooms)	Classroom)
Courts Holding / Transportation Area	Zero	+ 1,340 sf	1,340 sf
Rehabilitation and Reentry Programs Center	7,845 sf	- 4,535 sf	3,310 sf
Child/Parent Contact Visitation Center	2,125 sf	+ 475 sf	2,600 sf
Carrels for Part-Time Staff (workstations shared with	18 Carrels	- 8 Carrels	10 Carrels
medical if needed)			

Exhibit A Page 2

Scope Item	SB 844	Summary of	Proposed
	Application	Changes	Scope
MEDICAL AND PSYCHIATRIC SERVICES CLINIC	2,352 sf	+ 1,958 sf	4,310 sf
Treatment Space and Sub-Areas Located Within the			
Complex			
Medical Exam Room	1 Room	+ 1 Room	2 Rooms
Medical Preparation Room	1 Room	+ 1 Room	2 Rooms
			(1 Sterile
			Processing,
			1 Secure Meds)
X-Ray Room	1 Room	No Change	1 Room
Dialysis Room	1 Room	- 1 Room	Cut
Dental/Optometry Suite	Zero	+ 2 Rooms	2 Rooms
			(1 Dental,
			1 Optometry)
Physician's Office	1 Office (with 2	No Change	1 Office (with 2
	workstations)		workstations)
Nursing Workstations	3 Workstations	- 1 Workstation	2 Workstations
Manager's Office	Zero	+ 1 Office	1 Office (with 2
			workstations)
Observation Room	Zero	+1 Room	1 Room
Interview Room	Zero	+1 Room	1 Room

EXHIBIT A

Exhibit A Page 3



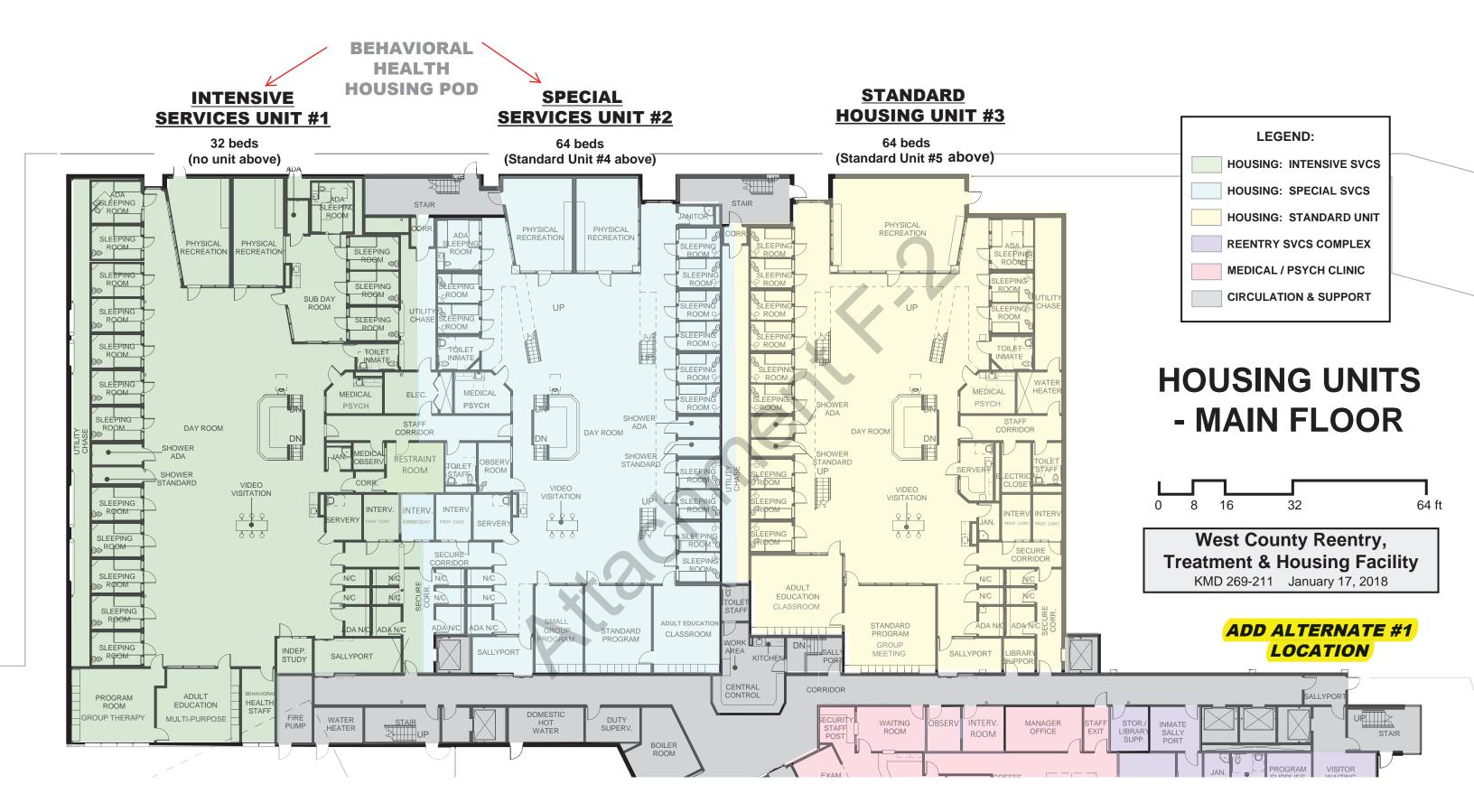
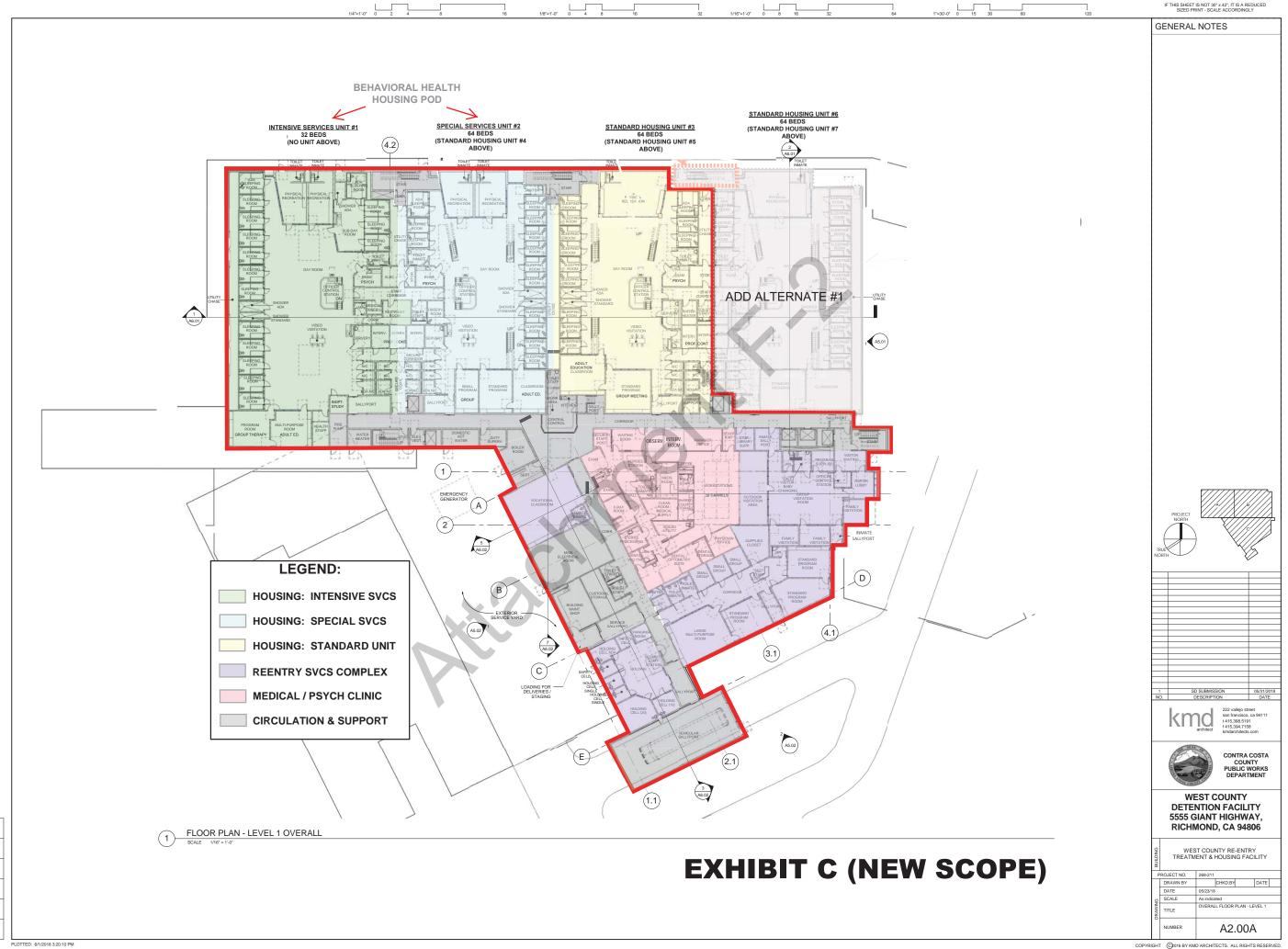
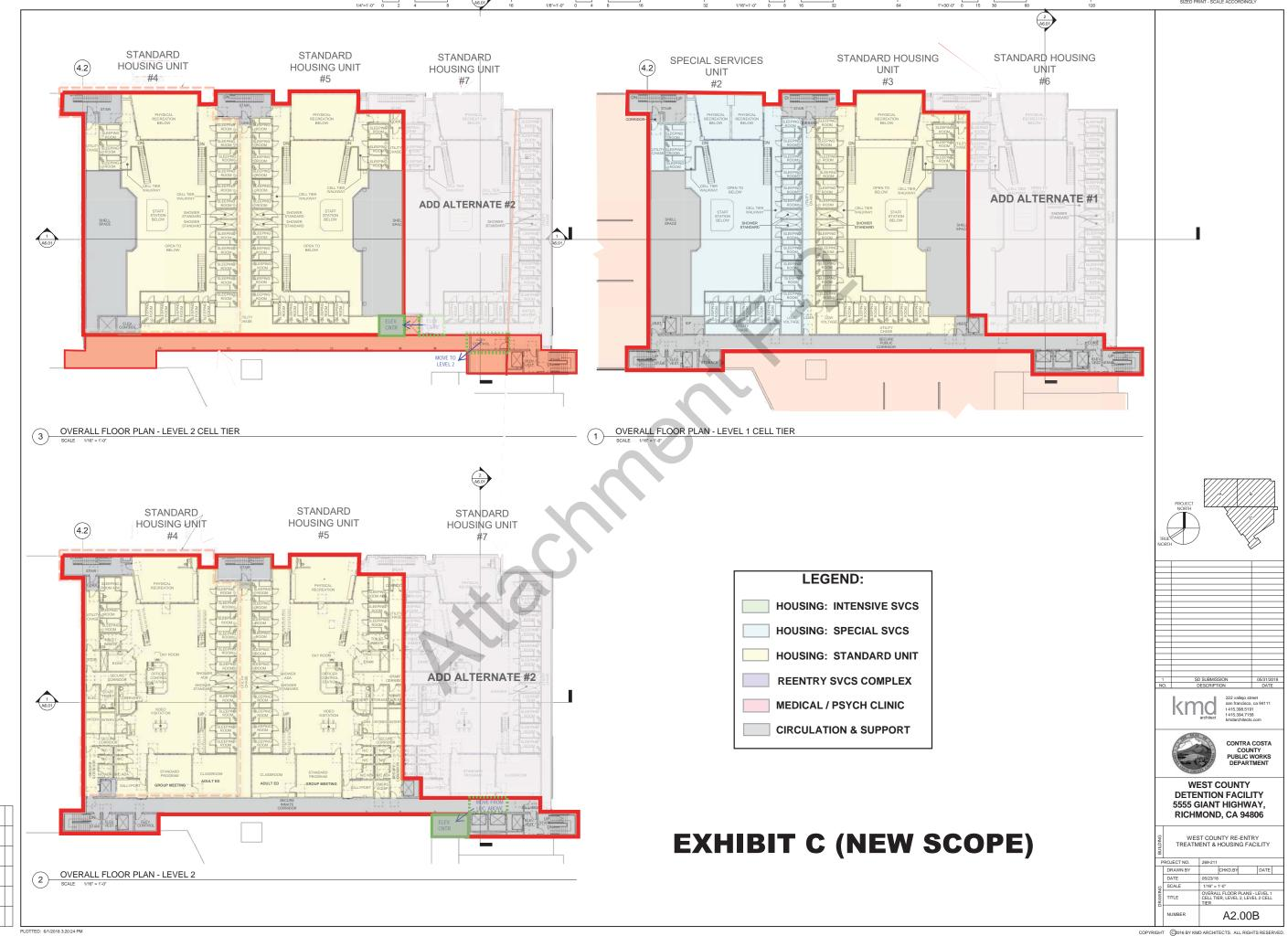
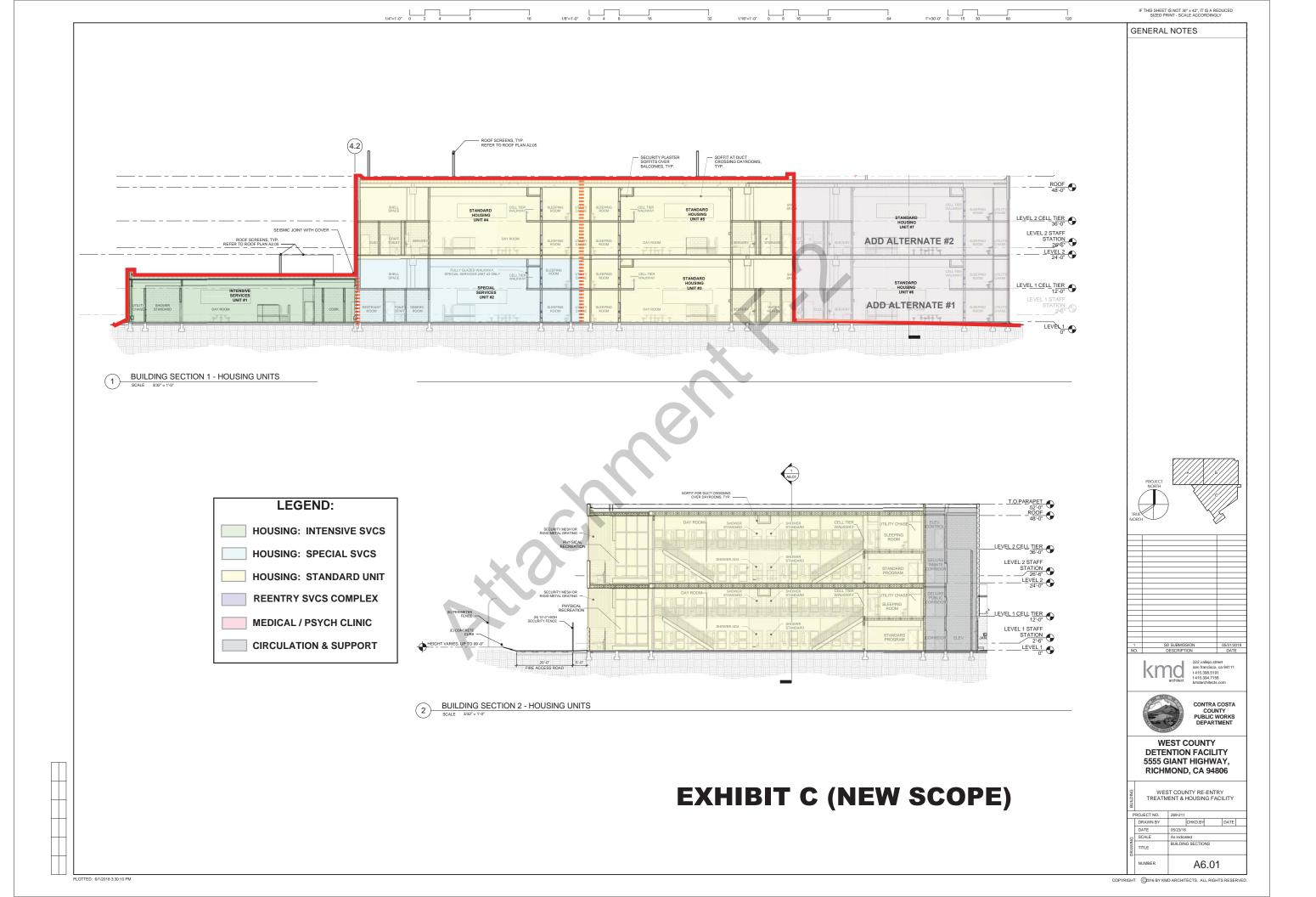


EXHIBIT B (NEW SCOPE)





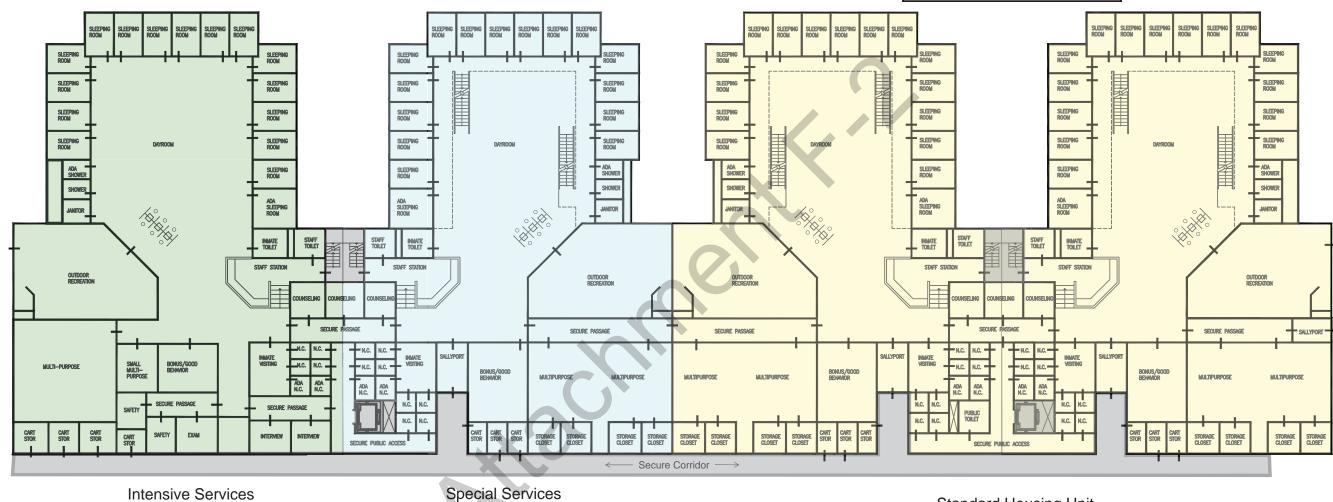


Reentry Services Complex/Building Support - Main Floor



Overall Housing Units - Main Floor





V

Housing Unit

(1) 64-Bed Tiered

Standard Housing Unit

(2) 64-Bed Tiered

EXHIBIT D (ORIGINAL SCOPE)

Housing Unit

(1) 32-Bed Single